UNIVERSITY OF MUMBAI



Bachelor of Engineering

in

Electronics Engineering

Second Year with Effect from AY 2020-21

Third Year with Effect from AY 2021-22

Final Year with Effect from AY 2022-23

(REV-2019'C' Scheme) from Academic Year 2019–20
Under

FACULTY OF SCIENCE & TECHNOLOGY

(As per AICTE guidelines with effect from the academic year 2019–2020)

UNIVERSITY OF MUMBAI

Sr. No.	Heading	Particulars
1	Title of the Course	Final Year of B.E in Electronics Engineering
2	Eligibility for Admission	After Passing Third Year Engineering as per the Ordinance 0.6242
3	Passing Marks	40%
4	Ordinances / Regulations (if any)	Ordinance 0.6242
5	No. of Years / Semesters	4 Years / 8 Semesters
6	Level	P.G. / U.G. / Diploma / Certificate (Strike out which
7	Pattern	Yearly / Semester (Strike out which is not applicable)
8	Status	New / Revised REV- 2019 'C'
9	To be implemented from Academic Year	With effect from Academic Year: 2022-2023

Date:

Dr. S. K. Ukarande
Associate Dean
Dean
Faculty of Science and Technology
Technology University of Mumbai
Dr. Anuradha Majumdar
Dean
Faculty of Science and
University of Mumbai

Preamble

To meet the challenge of ensuring excellence in engineering education, the issue of quality needs to be addressed, debated and taken forward in a systematic manner. Accreditation is the principal means of quality assurance in higher education. The major emphasis of accreditation process is to measure the outcomes of the program that is being accredited. In line with this Faculty of Science and Technology (in particular Engineering)of University of Mumbai has taken a lead in incorporating philosophy of outcome based education in the process of curriculum development.

Faculty resolved that course objectives and course outcomes are to be clearly defined for each course, so that all faculty members in affiliated institutes understand the depth and approach of course to be taught, which will enhance learner's learning process. Choice based Credit and grading system enables a much-required shift in focus from teacher-centric to learner-centric education since the workload estimated is based on the investment of time in learning and not in teaching. It also focuses on continuous evaluation which will enhance the quality of education. Credit assignment for courses is based on 15 weeks teaching learning process, however content of courses is to be taught in 12-13 weeks and remaining 2-3 weeks to be utilized for revision, guest lectures, coverage of content beyond syllabus etc. There was a concern that the earlier revised curriculum more focused on providing information and knowledge across various domains of the said program, which led to heavily loading of students in terms of direct contact hours. In this regard, faculty of science and technology resolved that to minimize the burden of contact hours, total credits of entire program will be of 170, wherein focus is not only on providing knowledge but also on building skills, attitude and self-learning. Therefore in the present curriculum skill based laboratories and mini projects are made mandatory across all disciplines of engineering in second and third year of programs, which will definitely facilitate self-learning of students. The overall credits and approach of curriculum proposed in the present revision is in line with AICTE model curriculum.

The present curriculum will be implemented for Second Year of Engineering from the academic year 2020-21. Subsequently this will be carried forward for Third Year and Final Year Engineering in the academic years 2021-22, 2022-23, respectively.

Dr. S. K. UkarandeAssociate Dean
Faculty of Science and Technology
University of Mumbai

Dr Anuradha Muzumdar Dean Faculty of Science and Technology University of Mumbai Incorporation and implementation of Online Contents from NPTEL/ Swayam Platform

The curriculum revision is mainly focused on knowledge component, skill based activities and project based activities. Self-learning opportunities are provided to learners. In the revision process this time in particular Revised syllabus of 'C' scheme wherever possible additional resource links of platforms such as NPTEL, Swayam are appropriately provided. In an earlier revision of curriculum in the year 2012 and 2016 in Revised scheme 'A' and 'B' respectively, efforts were made to use online contents more appropriately as additional learning materials to enhance learning of students.

In the current revision based on the recommendation of AICTE model curriculum overall credits are reduced to 171, to provide opportunity of self-learning to learner. Learners are now getting sufficient time for self-learning either through online courses or additional projects for enhancing their knowledge and skill sets.

The Principals/ HoD's/ Faculties of all the institute are required to motivate and encourage learners to use additional online resources available on platforms such as NPTEL/ Swayam. Learners can be advised to take up online courses, on successful completion they are required to submit certification for the same. This will definitely help learners to facilitate their enhanced learning based on their interest.

Dr. S. K. UkarandeAssociate Dean
Faculty of Science and Technology
University of Mumbai

Dr Anuradha MuzumdarDean
Faculty of Science and Technology
University of Mumbai

Preface

Technical education in the country is undergoing a paradigm shift in current days. Think tank at national level are deliberating on the issues, which are of utmost importance and posed challenge to all the spheres of technical education. Eventually, impact of these developments was visible and as well adopted on bigger scale by almost all universities across the country. These are primarily an adoption of CBCS (Choice base Credit System) and OBE (Outcome based Education) with student centric and learning centric approach. Education sector in the country, as well, facing critical challenges, such as, the quality of graduates, employability, basic skills, ability to take challenges, work ability in the fields, adoption to the situation, leadership qualities, communication skills and ethical behaviour. On other hand, the aspirants for admission to engineering programs are on decline over the years. An overall admission status across the country is almost 50%; posing threat with more than half the vacancies in various colleges and make their survival difficult. In light of these, an All India Council for Technical Education (AICTE), the national regulator, took initiatives and enforced certain policies for betterment, in timely manner. Few of them are highlighted here, these are design of model curriculum for all prevailing streams, mandatory induction program for new entrants, introduction of skill based and inter/cross discipline courses, mandatory industry internships, creation of digital contents, mandate for use of ICT in teaching learning, virtual laboratory and so on.

To keep the pace with these developments in Technical education, it is mandatory for the Institutes & Universities to adopt these initiatives in phased manner, either partially or in toto. Hence, the ongoing curriculum revision process has a crucial role to play. The BoS of Electronics Engineering under the faculty of Science & Technology, under the gamut of Mumbai University has initiated a step towards adoption of these initiatives. We, the members of Electronics Engineering Board of Studies of Mumbai University feel privileged to present the revised version of curriculum for Electronics Engineering program to be implemented from academic year 2020-21. Some of the highlights of the revision are;

- i. Curriculum has been framed with reduced credits and weekly contact hours, thereby providing free slots to the students to brain storm, debate, explore and apply the engineering principles. The leisure provided through this revision shall favour to inculcate innovation and research attitude amongst the students.
- New skill based courses have been incorporated in curriculum keeping in view AICTE model curriculum.
- iii. Skill based Lab courses have been introduced, which shall change the thought process and enhance the programming skills and logical thinking of the students
- iv. Mini-project with assigned credits shall provide an opportunity to work in a group, balancing the group dynamics, develop leadership qualities, facilitate decision making and enhance problem solving ability with focus towards socio-economic development of the country. In addition, it shall be direct application of theoretical knowledge in practice, thereby, nurture learners to become industry ready and enlighten students for Research, Innovation and Entrepreneurship thereby to nurture start-up ecosystem with better means.
- v. An usage of ICT through NPTEL/SWAYAM and other Digital initiatives of Govt. of India shall be encouraged, facilitating the students for self learning and achieve the Graduate Attribute (GA) specified by National Board of accreditation (NBA) i.e. lifelong learning.

Thus, this revision of curriculum aimed at creating deep impact on the teaching learning methodology to be adopted by affiliated Institutes, thereby nurturing the student fraternity in multifaceted directions and create competent technical manpower with legitimate skills. In times to come, these graduates shall shoulder the responsibilities of proliferation of future technologies and support in a big way for 'Make in India' initiative, a reality. In the process,

BoS, Electronics Engineering got whole hearted support from all stakeholders including faculty, Heads of department of affiliating institutes, experts faculty who detailed out the course contents, alumni, industry experts and university official providing all procedural support time to time. We put on record their involvement and sincerely thank one and all for contribution and support extended for this noble cause.

Boards of Studies in Electronics Engineering

Sr. No.	Name	Designation	Sr. No.	Name	Designation
1	Dr. R. N. Awale	Chairman	5	Dr. Rajani Mangala	Member
2	Dr. Jyothi Digge	Member	6	Dr. Vikas Gupta	Member
3	Dr. V. A. Vyawahare	Member	7	Dr. D. J. Pete	Member
4	Dr. Srija Unnikrishnan	Member	8	Dr. Vivek Agarwal	Member

Program Structure for Third Year Electronics Engineering UNIVERSITY OF MUMBAI

(With Effect from 2022-2023)

Semester VIII

Course		Teaching	Scheme (Conta Hours)		Credits Assigned		
Code	Course Name	Theory	Pract. Tut.	Theory	Pract.	Total	
ELC801	Industrial Automation	3		3		3	
ELDO801	Department Optional Course – V	3		3		3	
ELDO802	Department Optional Course – VI	3		3		3	
ELIO801	Institute Optional Course - 2	3		3		3	
ELL801	Industrial Automation Lab	1	2		1	1	
ELL802	Department Optional Course – V Lab		2		1	1	
ELP801	Major Project II		12 [#]		6	6	
	Total	12	16	12	8	20	

				E	xamina	tion Sche	me		
		Intern	al Assessi	ment	End Sem	Exam. Duratio	Term Work	Prac /oral	Total
Course Code	Course Name	Test1	Test2	Avg	Exam	(in Hrs)	VV OIR	70141	
ELC801	Industrial Automation	20	20	20	80	3	1	1	100
ELDO801	Department Optional Course – V	20	20	20	80	3			100
ELDO802	Department Optional Course – VI	20	20	20	80	3			100
ELIO801	Institute Optional Course - 2	20	20	20	80	3			100
ELL801	Industrial Automation Lab		-				25	25	50
ELL802	Department Optional Course – V Lab		1	1	-1		25	25	50
ELP801	Major Project II						50	100	150
	Total			80	320		100	150	650

Department Optional Courses:

Department Optional Course V (ELDO801)	Department Optional Course VI (ELDO802)
Microelectromechanical Systems (MEMS)	Next Generation Networks
2. Web Design	2. Industrial Internet of Things
3. Advanced Power Electronics	3. System on Chip
4. Virtual Instrumentation	4. Integrated Circuit Technology

Institute Optional Course – 2 (Semester- VIII)

ILO8021	Project Management	ILO8026	Research Methodology
ILO8022	Finance Management	ILO8027	IPR and Patenting
ILO8023	Entrepreneurship Development and	ILO8028	Digital Business
	Management		Management
ILO8024	Human Resource Management	ILO8029	Environmental
			Management
ILO8025	Professional Ethics and Corporate		
	Social Responsibility		

		Te	aching Sch	eme	Credits Assigned				
Course Code	Course Name	Theory Practical and Oral		Tutorial	Theory	TW/Practical and Oral	Tutorial	Total	
ELC801	Industrial Automation	03			03	-		03	

Subject Code	Subject Name		Examination Scheme								
			1	Theory 1	Marks						
		Internal assessment									
		Test 1	Test 2	Avg of Test 1 and Test 2	End Sem. Exam	Exam duration Hours	Term Work	Practical/ Oral	Total		
ELC801	Industrial Automation	20	20	20	80	3			100		

Course Objectives:

- 1. To impart knowledge about the fundamentals of automation and various automation systems used in industry.
- 2. To impart the knowledge about the architecture, working and applications of PLC, DCS and SCADA
- 3. To make the students understand the requirements of Safety Instrumented System (SIS).

Course Outcomes:

After successful completion of the course students will be able to:

- 1. **Describe** automation, need, importance and applications in industry
- 2. **Develop** PLC programs using ladder instructions for the process applications
- 3. **Explain** architecture of DCS, hierarchical control in DCS, programming DCS through Function Block Diagram (FBD) method.
- 4. **Describe** SCADA architecture, communication in SCADA
- 5. Explain database and alarm management system
- 6. **Recognize** the need of SIS and describe risk reduction methods

Module No.	Unit No.	Contents	Hrs.
1		Fundamentals of Industrial Automation	06
	1.1	Automation: definition, need importance, expectations and its applications, Types of automation-Process and factory automation, Types of Automation systems: fixed, programmable, flexible, integrated	
	1.2	Types of plant and control – categories in industry, open loop and closed loop control functions, continuous processes, discrete processes, and mixed processes, discrete controller, continuous Controller- P, I, D, PI and PID	
	1.3	Automation hierarchy – large control system hierarchy, data quantity and quality, hierarchical control	
2		Programmable L <mark>ogi</mark> c Controller	10
	2.1	Evolution of PLC, Definition, functions of PLC, advantages, architecture (hardware and software)- controller, input and output (I/O) modules, types of PLCs, working of PLC, scan time	
	2.2	Local and remote I/O expansion, special purpose modules, wiring diagrams of different input and output modules, communication modules, Memory and addressing- memory organization, I/O addressing, hardware to software interface	
	2.3	Introduction to PLC Programming, programming devices, PLC programming languages as per IEC standard, Ladder diagram (LD) programming-relay type, timer and counter, arithmetic, data comparison data transfer and program control instructions, advanced PLC instructions	
3		Distributed Control System (DCS)	08
	3.1	Introduction to DCS, generic architecture of DCS (hardware and software) -controller, I/O modules, communication module, data highway, local I/O bus, workstations.	1
	3.2	Supervisory computer functions, DCS and Supervisory computer displays- group, detailed, trend and graphic, hierarchical computer system and their functionalities, network access protocols	
	3.3	Computer interface with DCS- hardware and software, Introduction to DCS Programming-Function Block Diagram method	
4		Supervisory Control and Data Acquisition (SCADA)	07
	4.1	Introduction-overview of SCADA system, brief history of SCADA, Features of SCADA, functionalities of SCADA system	
	4.2	Generic elements of SCADA system: central host computer, master terminal units (MTU), remote terminal unit(RTU), operator interface(Man machine interface), Data Communication components, methods, technologies, communication media and	

4.2	
4.3 Common applications and Industry specific app SCADA	lications of
5 Database and Alarm Management, MES, ERP	04
5.1 Introduction to Database management and alarm system	management
Manufacturing Execution System (MES), Enterprise Planning (ERP), Integration with enterprise system	e Resource
Safety Instrumented System (SIS)	04
6.1 Need for safety instrumented system, com SIS, characteristics of SIS, risk and risk reduction Process control systems and SIS, layers of protection	-
6.2 Safety instrumented functions, Safety Integri riskreduction factor and safety availability, funct standards	•
Standards Total	39

- 1. Thomas Hughes, "Programmable Logic Controller", ISA Publication, 2001.
- 2. Samuel M. Herb, "Understanding Distributed Processor Systems for Control", ISA Publication, 1999.
- 3. Stuart A. Boyer, "SCADA: Supervisory Control and Data Acquisition", ISA Publication, 2010
- 4. Gruhn and Cheddie, "Safety Shutdown Systems", ISA Publication, 1998.
- 5. Curtis D. Johnson, "Process Control Instrumentation Technology", 8th edition, Prentice Hall of India, 2014.

Reference Books:

- 1. Bela G. Liptak, "Instrument Engineer's Handbook", Process control Chilton book, 3rdedition.
- 2. Krishna Kant, "Computer Based Process Control", Prentice Hall of India, 2nd edition, 2010.
- 3. Gary Dunning, "Introduction to Programmable Logic controller", Thomas Learning, edition, 2001.
- 4. S.K. Singh, "Computer Aided Process Control", Prentice Hall of India, 2004.

Internal Assessment (IA):

Two tests must be conducted which should cover at least 80% of syllabus. The average marks of both the test will be considered as final IA marks

- 1. Question paper will consist of 6 questions, each of 20 marks.
- 2. Total 4 questions need to be solved.
- 3. Question No.1 will be compulsory and based on entire syllabus wherein sub-questions of 2 to 5 marks will be asked.
- 4. Remaining questions will be selected from all the modules

		Te	aching Sch	eme	Credits Assigned			
Course Code	Course Name	Theory	Practical and Oral	Tutorial	Theory	TW/Practical and Oral	Tutorial	Total
ELDO801	Micro- Electro- Mechanical- Systems	03			03			03

		Examination Scheme									
		Theory Marks									
Subject	Subject	Internal assessment									
Subject Code	Subject Name	Test 1	Test 2	Avg of Test 1 and Test 2	End Sem. Exam	Exam duration Hours	Term Work	Practical and Oral	Total		
ELDO801	Micro- Electro- Mechanical- Systems	20	20	20	80	3			100		

Course Objectives:

- 1. To provide a basic knowledge of MEMS processing steps and processing modules.
- 2. To demonstrate the use of semiconductor based processing modules used in the fabrication of variety of sensors and actuators (e.g. pressure sensors, accelerometers, etc.) at the micro-scale.
- 3. To provide an understanding of basic design and operation of MEMS sensors and transducers.

Course Outcomes:

After successful completion of the course students will be able to:

- 1. **Derive** Understand the underlying fundamental principles of MEMS devices including physical operation, mathematical modeling and fabrication
- 2. **Analyze** Draw various plots in time and frequency domain for the MEMS devices and **analyze** the system using the plots.
- 3. **Evaluate** the stability of micro-electro-mechanical- systems in time and frequency domain.
- 4. **Design** Design and simulate MEMS devices and system using standard simulation tools.
- 5. **Design** Develop different concepts of micro system sensors and actuators for real-world applications.
- 6. **Analyse** the behaviour of MEMS devices using simulation softwares

Note: The action verbs according to Bloom's taxonomy are highlighted in bold.

Module No.	Unit No.	Contents	Hrs.
1		Introduction to MEMS	04
	1.1	Introduction to MEMS & Real world Sensor/Actuator examples	
		(DMD, Air-bag, pressure sensors). MEMS Sensors in Internet of	
		Things (IoT), BioMedical Applications.	
2		Understanding MEMS Materials & their Properties for Device Applications	07
	2.1	Materials (eg. Si, SiO2, SiN, Cr, Au, Ti, SU8, PMMA, Pt);	
	4.1	Important properties for MEMS: Young modulus, Poisson's ratio,	
		density, piezoresistive coefficients, TCR, Thermal Conductivity,	
		Material Structure. Understanding Selection of materials based on	
		applications.	
3		MEMS Fab Processes – 1	07
	3.1	Understanding MEMS Processes & Process parameters for:	,
	0.12	Cleaning, Growth & Deposition, Ion Implantation & Diffusion,	
		Annealing, Lithography. Advanced Lithography Techniques	
		(EBL). Understanding selection of Fab processes based on	
		Applications	
4		MEMS Fab Processes – 2	08
	4.1	Understanding MEMS Processes & Process parameters for: Wet &	
		Dry etching, Bulk & Surface Micromachining, DRIE, Die, Wire &	
		Wafer Bonding, Dicing, Packaging. Understanding selection of	
		Fab processes based on Applications	
5.		MEMS Devices	08
	5.1	Architecture, working and basic quantitative behaviour of	
		Cantilevers, Microheaters, Accelerometers, Pressure Sensors,	
		Micromirrors in DMD, Inkjet printer-head. Understanding steps	
		involved in Fabricating above devices	
		MEMS Sensors, Actuators and Structures	
	5.2	MEMS Sensing and actuation (Capacitive, Piezo electric Piezo	
		resistive)	
6.		MEMS Device Characterization	05
	6.1	Piezoresistance, TCR, Stiffness, Adhesion, Vibration, Resonant	
		frequency, & importance of these measurements in studying	
		device behaviour, MEMS Reliability.	
		Total	39

- 1. N. Maluf, K Williams; "An Introduction to Microelectromechanical Systems Engineering"; 2nd Ed -; Publisher: **Artech House Inc**
- 2. Ville Kaajakari "Practical MEMS"; Publisher: Small Gear Publishing
- 3. S. Senturia "Microsystem Design"; Publisher: Springer

Reference Books:

- 1. Minhang Bao, "Analysis and Design Principles of MEMS Devices"; Publisher: Elsevier Science
- 2. M. Madou, "Fundamentals of Microfabrication"; Publisher: CRC Press; 2 edition
- 3. J. Allen, "Micro Electro Mechanical System Design"; Publisher: CRC Press
- 4. G. Kovacs, "Micromachined Transducers Sourcebook"; Publisher: McGraw-Hill
- 5. Wanjun Wang, Steven A. Soper," Bio-MEMS Technologies and Applications"; Publisher: **CRC Press**, First Edition.
- 6. -Tai-Ran HSU,"MEMS & Microsystems: Design And Manufacture"; Publisher Tata McGraw-Hill

Journals:

Refer to review papers in **IEEE** Journal of Microelectromechanical Systems.

Internal Assessment (IA):

Two tests must be conducted which should cover at least 80% of syllabus. The average marks of both the test will be considered as final IA marks

- 1. Question paper will consist of 6 questions, each of 20 marks.
- 2. Total 4 questions need to be solved.
- 3. Question No.1 will be compulsory and based on entire syllabus wherein sub questions of 2 to 5 marks will be asked.
- 4. Remaining questions will be selected from all the modules

		Te	aching Sch	eme	Credits Assigned				
Course Code	Course Name	Theory	Practical and Oral	Tutorial	Theory	TW/Practical and Oral	Tutorial	Total	
ELDO801	Web Design	03			03			03	

	Subject Name	Examination Scheme										
				Theory M								
Subject Code		Internal assessment				_	Term	Practical				
Code	rvame	Test 1	Test 2	Avg of Test 1 and Test 2	End Sem. Exam	Exam duration Hours	Work	and Oral	Total			
ELDO801	Web Design	20	20	20	80	03			100			

Course Pre-requisite:

Basics of programming languages, basic knowledge of HTML

Course Objectives:

- 1. To design and create web pages using HTML5 and CSS3.
- 2. To implement client side scripting to static web pages.
- 3. To create dynamic web pages using server side scripting.
- 4. To use MVC framework for web application development.

Course Outcomes:

After successful completion of the course students will be able to:

- 1. **Design** static web pages using HTML5.
- 2. **Design** the layout of web pages using CSS3.
- 3. **Apply** the concepts of client side validation and scripts to static web pages using JavaScript and ReactJS.
- 4. **Build** responsive web pages using front-end framework Bootstrap.
- 5. **Build** dynamic web pages using server side scripting.
- 6. **Develop** a web application using appropriate web development framework.

Module No.	Unit No.	Contents	Hrs.
1	- 100	Introduction to HTML5	04
	1.1	Basic structure of an HTML5 document, Creating an HTML5	
		document, Mark up Tags, Heading-Paragraphs, line Breaks	
	1.2	HTML5 Tags - Introduction to elements of HTML, Working with	
		Text, Lists, Tables and Frames, Hyperlinks, Images and Multimedia	
	1.3	HTML Forms and other HTML5 controls.	
		Self-Learning: HTML5 based game development	
2		Designing Static Web Pages	04
	2.1	Concept of CSS, Creating Style Sheet, CSS Properties, CSS	
		Styling (Background, Text Format, Controlling Fonts), Working	
		with block elements and objects, Lists and Tables, CSS Id and	
		Class, Box Model(Introduction, Border properties, Padding	
		Properties, Margin properties)	
	2.2	CSS Advanced: Grouping, Dimension, Display, Positioning,	
		Floating, Align, Pseudo class, Navigation Bar, Image Sprites,	
		Attribute sector	
		Self-Learning: Creating page Layout and Site Designs	
3		Client side scripting	10
	3.1	JavaScript - Introduction to JavaScript, Lexical Structure, Types,	
		Values, Variables, Expressions and Operators, Statements, Objects,	
		Arrays, Functions, Pattern matching with regular expressions,	
		JavaScript in Web Browsers, The Window object, Scripting	
	2.2	Documents, Scripting CSS, Handling Events	
	3.2	ReactJS- Introduction to ReactJS, JSX, Class, Component, Props,	
		Events, Conditionals, Lists, Forms, Router, Memo, CSS styling, Sass	
		Styling, React Hooks Self-Learning: UI/UX-SCSS, Typescript, Frontend-Angular,	
		Backend-express	
4		Bootstrap	05
7	4.1	Introduction to Bootstrap, downloading and installing Bootstrap.	0.5
	4.2	The Grid System, CSS Foundations, Navigation Systems, JavaScript	
	7.2	Effects.	
		Self-Learning: Bootstrap Customization-Combining Elements in	
		Bootstrap, Customizing by Components, Plugins, and Variables	
5		Server side-scripting	10
	5.1	Introduction to PHP, PHP Tags, Adding Dynamic content,	
		Accessing form variables, Identifiers, user-declared variables,	
		Data types, Constants, Operators.	
	5.2	Control structures, Conditionals, Iteration constructs, Using	
		arrays, string manipulation and regular expressions, reusing code	
		and writing functions.	
	5.3	Designing and creating your web database, Accessing MySQL	
		database from the Web with PHP, Session Control in PHP.	
		Self-Learning: PHP-NoSQL Database connectivity e.g. PHP-	
		MongoDB connectivity, NodeJS	
6		Web Development Framework	
	6.1	MVC architecture - Introduction and applications	06

6.2	Server side-scripting – Laravel Framework	
	Managing Your Project Controllers, Layout, Views, and Other	
	Assets, Talking to the Database, Model Relations, Scopes, and Other	
	Advanced Features, Integrating Web Forms, Authenticating and	
	Managing Your Users, Deploying, Optimizing and Maintaining Your	
	Application	
	Self-learning: Django Framework, Interactive web sites, web based	
	information system, blogs, social networking sites, REST API and	
	methods	
	Total	39

- 1. Ralph Moseley, M.T. Savliya, "Developing Web Applications", Willy India, Second Edition,
- 2. "Web Technology Black Book", Dreamtech Press, First Edition, 978-7722-997
- 3. Robin Nixon, "Learning PHP, MySQL, JavaScript, CSS & HTML5" Third Edition, O'REILLY,2014.
 - (http://www.ebooksbucket.com/uploads/itprogramming/javascript/Learning_PHP_My SQL_Javascript_CSS_HTML5__Robin_Nixon_3e.pdf)
- 4. Professional Rich Internet Applications: AJAX and Beyond, Dana Moore, Raymond Budd, Edward Benson, Wiley publications. https://ebooks-it.org/0470082801-ebook.htm
- 5. Jennifer Kyrnin, "SAMS Teach Yourself Bootstrap in 24 hours", 1st edition, Pearson Education.
- 6. Martin Bean, "Laravel 5 Essentials", PACKT Publishing Ltd
- 7. Kirupa Chinnathambi, "Learning React", Addison-Wesley Professional

Reference Books:

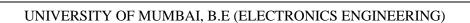
- 1. Harvey & Paul Deitel & Associates, Harvey Deitel and Abbey Deitel, "Internet and World Wide Web How To Program", Fifth Edition, Pearson Education, 2011.
- 2. Achyut S Godbole and Atul Kahate, "Web Technologies", Second Edition, Tata McGraw Hill, 2012.
- 3. Thomas A Powell, Fritz Schneider, "JavaScript: The Complete Reference", Third Edition, Tata McGraw Hill, 2013.
- 4. David Flanagan, "JavaScript: The Definitive Guide, Sixth Edition", O'Reilly Media, 2011
- 5. Steven Holzner, "The Complete Reference PHP", Tata McGraw Hill, 2008
- 6. Mike Mcgrath, "PHP & MySQL in easy Steps", Tata McGraw Hill, 2012.
- 7. J. Millman and A. Grabel, "Head First HTML and CSS", 2nd edition, O" Reilly...
- 8. Ben Frain, "Responsive Web design with HTML5 and CSS3", PACKT Publishing Ltd.
- 9. L. Welling and L. Thomson, "PHP and MySQL Web Development", 4th edition, Adison Wesley Professional.

Internal Assessment (IA):

Two tests must be conducted which should cover at least 80% of syllabus. The average marks

of both the test will be considered as final IA marks

- 1. Question paper will consist of 6 questions, each of 20 marks.
- 2. Total 4 questions need to be solved.
- 3. Question No.1 will be compulsory and based on entire syllabus wherein sub questions of 2 to 5 marks will be asked.
- 4. Remaining questions will be selected from all the modules



		Te	aching Sch	eme	Credits Assigned			
Course Code	Course Name	Theory	Practical and Oral	Tutorial	Theory	TW/Practical and Oral	Tutorial	Total
ELDO801	Advanced Power Electronics	03			03			03

		Examination Scheme									
	Subject Name			Theory 1	Marks	Term Work	Practical and Oral	Total			
Subject Code		Internal assessment			End	Exam duration Hours					
		Test 1	Test 2	Avg of Test 1 and Test 2	End Sem. Exam		>				
ELDO801	Advanced Power Electronics	20	20	20	80	03			100		

Course Prerequisites:

- 1. Electronic Devices and Circuits (ELC302)
- 2. Electrical Network Analysis (ELC304)
- 3. Power Electronics (ELC701)

Course Objectives:

- 1. To make students understand and appreciate analytical approach for design of power electronic systems.
- 2. To make students ready for research and development-oriented jobs in academia and industry by
- 3. Introducing recent research advancements in power electronic converters and their applications.

Course Outcomes:

After successful completion of the course students will be able to:

- 1. Apply mathematical modeling concepts to power electronic systems
- 2. Understand unique nature of computer simulations of power electronic systems
- 3. Understand new topologies of DC-AC inverters like multi-level and 4-leg inverters
- 4. Gain in-depth knowledge of AC voltage controllers
- 5. Understand various issues involved in parallel operation of inverters as part of the distributed generation system
- 6. Be aware of the vital role played by power electronic converters in distributed generation and smart grids

Module No.	Unit No.	Contents	Hrs.
1	2,00	Analysis of Power Devices	04
	1.1	Power transistor, Power MOSFET, SCR, IGBT, design of driver	
		circuits for SCR, BJT, IGBT, MOSFET, selection criteria for	
		switching devices.	
	1.2	EMI-EMC issues, protection circuits: Anti saturation protection for	
		BJT and IGBT, overload protection, thermal protection.	
2	2.1	Power Electronic Converters and Systems	06
	2.1	Switching Voltage Regulators Introduction; Linear power supply	
		(voltage regulators); Switching voltage regulators; unidirectional and bidirectional core excitation.	
	2.2	Review of basic dc-dc voltage regulator configurations Buck,	
	2.2	Boost, Buck-Boost converters, Flyback converter, Bidirectional	
		Converter (BDC) and their analysis for continuous and	
		discontinuous mode	
3		Modeling and Control of Power Electronic Systems	06
	3.1	Concept of zero-order hold (ZOH), first-order hold (FOH) and	
		second-order hold (SOH) elements, energy factor, models of AC-DC,	
		DC-AC, AC-AC and DC-DC converters as simple ZOH, FOH and	
		SOH, PI control for ACDC converters,.	
	3.2	PI control for DC-AC converters and AC-AC (AC-DC-AC)	
		converters, PID control for DC-DC converters, closed-loop stability	
4		analysis.	00
4	11	Power Electronic Converters Introduction to 2 phase sympley 2 phase apparentially and controlled	08
	4.1	Introduction to 3-phase supply; 3-phase uncontrolled and controlled rectifier; 3-phase inverter.	
	4.2	Modeling and control of inverters: State space model of various dc	
	7.2	to dc converters, state space averaging techniques, small signal	
		analysis, transfer function, feedback control, compensator design,	
		voltage mode control, current mode control.	
	4.3	Multilevel inverters topologies and switching, introduction to 4-leg	
		inverters (basic working without SVM techniques), neutral point	
		clamped inverter, study of inverter topologies: online, line-	
		interactive, stand-by, methods of parallel operation of inverters:	
		droop, and master and slave control.	0.0
5	= 4	Grid Interface of Renewable Energy Sources	08
	5.1	Inverter interfacing control strategies for transferring wind and	
		solar energy to grid, instantaneous power theory, reactive power control, synchronization with grid using phase-locked loop.	
	5.2	Concept of distributed generation system, microgrids, smart grids.	
	3.2	Smart Grid Control.	
6		Electric Motor Drives	07
	6.1	Review of separately excited DC motor, Induction motor and	,
		Permanent magnet Synchronous motor (basic principle, equivalent	
		circuit, speed-torque characteristics). Criteria for selecting drive	
		components.	

	6.2	Single phase and three phase DC drives. Voltage and frequency control drive for Induction motor.	
		Total	39

- 1. N. Mohan, T. M. Undeland, W. P. Robbins, Power Electronics: Converters Application and Design, John Wiley & Sons, USA, 2003.
- 2. M. H. Rashid, Power Electronics: Circuits, Devices, and Applications, Pearson Education India, 2009.
- 3. P.S. Bhimbra, Power Electronics, Khanna Publishers, 2012.
- 4. M.D. Singh and K.B. Khanchandani, Power Electronics, Tata McGraw Hill

Reference Books:

- 1. P.C. Sen, Modern Power Electronics, Wheeler publications.
- 2. Ramamurthy, Thyristor & Their Applications.
- 3. S. Shrivastava, Power Electronics, Nandu publications, Mumbai.

Internal Assessment (IA):

Two tests must be conducted which should cover at least 80% of the syllabus. The average marks of both the test will be considered as final IA marks

- 1. Question paper will comprise 6 questions, each of 20 marks.
- 2. Total 4 questions need to be solved.
- 3. Question No.1 will be compulsory and based on entire syllabus wherein sub questions of 2 to 5 marks will be asked.
- 4. Remaining questions will be selected from all the modules

		Tea	aching Sch	eme	Credits Assigned				
Course Code	Course Name	Theor y	Practic al and Oral	Tutori al	Theor y	TW/Practic al and Oral	Tutori al	Tota l	
	Virtual								
ELDO80 1	Instrumentati on	03			03			03	

		Examination Scheme								
		Theory Marks								
		Internal								
		assessment								
Subject Code	Subject Name	Test 1	Test 2	Avg of Test 1 and Test 2	End Sem. Exam	Exam duration Hours	Term Work	Practical and Oral	Total	
ELDO801	Virtual Instrumentation	20	20	20	80	3			100	

Course Objectives:

1. To study graphical programming language for creating simulation and custom applications that interact with real-world data or signals in fields of science and engineering.

Course Outcomes:

After successful completion of the course students will be able to:

- 1. **Design** logical operations, using Graphical programming language.
- 2. **Develop** customized virtual instruments and represent them in required format with user friendly graphical programming software for LOOPS like FOR LOOP, WHILE LOOP etc.
- 3. **Understand** how to plot the generated data and also able to export the data outside the programming environment.
- 4. **Study** the data acquisition card or simulated software module and make user interface in the field of engineering.
- 5. **Describe** the concepts of different analysis tool.
- 6. **Design and develop** real world applications using graphical programming software.

Module No.	Unit No.	Contents	Hrs.
1		Introduction	4
	1.1	Virtual Instrumentation: Historical perspective, block diagram	
		and Architecture of a virtual instrument	
	1.2	Conventional Instruments versus Virtual Instruments	
	1.3	Data-flow techniques, graphical programming in data flows.	
2		VI Programming Techniques	10
	2.1	Data types, VIs and sub-VIs, Structures (For, While etc.)	
		arrays, clusters, shift registers, case and sequence structures,	
		formula nodes.	
	2.2	Debugging techniques.	
3		Plot and Export Data	4
	3.1	Strings, File I/O	
	3.2	Plotting data: graphs and charts, report generation.	
4		Data Acquisition	6
	4.1	Introduction to data acquisition on PC, Digital I/O, Counters and	
		Timers	
	4.2	Software and Hardware installation, Calibration, Resolution	
	4.3	Data acquisition interface requirements, VISA programming	
5		Measurement Analysis Tools	6
	5.1	Use of analysis tools for measurement of max, min, peak to	
		peak voltage, Time period of signal, correlation methods	
	5.2	Design of oscilloscope, digital multimeter.	
6		Applications	9
	6.1	System development for a process. Development of Graphical	
		User Interface (GUI).	
	6.2	Implementation of various controllers (ON/OFF control, PID	
		control) for a process.	
		Total	39

1. Rober Bishop, "Learning with LabVIEW TM 7 express", Pearson Education, 2005.

Reference Books:

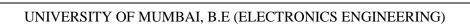
- 1. Jovitha Jerome, "Virtual Instrumentation", PHI, 2018.
- 2. Gupta S, "Virtual Instrumentation Using LabVIEW", Tata McGraw Hill Publishing Company Limited.
- 3. Lisa K. Wells &Jettrey Travis, "LabVIEW for everyone", Prentice Hall, New Jersey, 1997.
- 4. LabVIEW users manual.

Website: www.ni.com

Internal Assessment (IA):

Two tests must be conducted which should cover at least 80% of syllabus. The average marks of both the test will be considered as final IA marks

- Question paper will consist of 6 questions, each of 20 marks.
- Total 4 questions need to be solved.
- Question No.1 will be compulsory and based on entire syllabus wherein sub questions of 2 to 5 marks will be asked.
- Remaining questions will be selected from all the modules



		Te	aching Sch	eme	Credits Assigned				
Course Code	Course Name	Theory	Practical and Oral	Tutorial	Theory	TW/Practical and Oral	Tutorial	Total	
ELD0802	Next Generation	02			02			0.2	
ELD0802	Networks	03			03			03	

	Subject Name	Examination Scheme									
			ı	Theory M							
Subject		Internal assessment					Term	Practical			
Code		Test 1	Test 2	Avg of Test 1 and Test 2	End Sem. Exam	Exam duration Hours	Work	and Oral	Total		
ELD0802	Next Generation Networks	20	20	20	80	3			100		

Prerequisite:

Computer Communication Network

Digital Communications

Principles of Communication Engineering

Course Objectives:

- 1. To learn about Personal Area Networks
- 2. To understand Vehicular Ad-hoc Networks
- 3. To explore WiMAX standards
- 4. To learn Networking with IPv6
- 5. To understand the need for 5G

Course Outcomes:

After successful completion of the course students will be able to:

- 1. Appreciate the requirement of Personal Area Networks
- 2. Analyze the need for VANET
- 3. Understand the requirement for WiMAX.
- 4. Evaluate networking with IPv6
- 5. Comprehend the need for 5G

Note: The action verbs according to Bloom's taxonomy are highlighted in bold.

Module No.	Unit No.	Contents	Hrs.				
1		Personal Area Networks	06				
	1.1	Bluetooth Ad Hoc Network: Introduction, Bluetooth network structure, Bluetooth protocol stack, Bluetooth physical layer, Bluetooth MAC layer, Modified versions of Bluetooth, Advantages, drawbacks and applications.					
	1.2	Wireless Personal Area Networks: Low Rate and High Rate: ZigBee Technology, IEEE 802.15.4 LR-WPAN Device Architecture, IEEE 802.15.3a — Ultra WideBand, Advantages, drawbacks and applications.					
	1.3	Wireless Sensor Networks: Introduction to Wireless Sensor Networks, Wireless Sensor Network Model, Sensor Network Protocol Stack.					
2		VANET	08				
	2.1	Introduction to Vehicular Adhoc Network Traffic Monitoring, Causes of Congestion, Commonly used sensor technology, Detection Methods.					
	2.2	Modes for Traffic Flow and Vehicle Motion					
		Models for longitudinal Vehicle movement, Lane Change situations, Simulating Vehicle to Vehicle and Infrastructure to Vehicle Communications.					
	2.3	Networking Issues in VANET: Routing Protocols for VANET					
3		WiMAX standards	06				
	3.1	WiMAX architecture, WiMAX physical layer, WiMAX MAC layer					
	3.2	WiMAX security Aspects					
4		Networking with IPv6	08				
	4.1	Routing with IPv6 :OSPF for IPv6, PIM-SM & DVMRP for IPv6 IPv4/IPv6 Transition Mechanism					
	4.2	Tunneling: Automatic Tunneling & Configured tunneling					
5		5G Technology	06				
	5.1	5 G: Difference between 4G and 5G, 5G Architecture, Planning of 5G Network					
	5.2	Quality of Service, Radio Network, Requirements, Security, SIM in 5G Era, Specifications, Standardization.					
6		Case Studies					
	NGN Networks: Perspectives and Potentials, Virtual Global Exhibition. Virtual Classroom, e-Education and Experimental Laboratory, Virtual Corporate Environment, Virtual Home, Virtual Hospital.						
		Total	39				

- 1. Vijay Garg, Wireless Communications & Networking, The Morgan Kaufmann Series in Networking
- 2. Hassnaa Moustafa and Yan Zhang, Vehicular Networks: Techniques, Standards and Applications, Auerbach Publications, 2019
- 3. Upena Dalal, Wireless Communication and Networks, Oxford Higher Education

Reference Books:

- 1. K. R. Rao et al: Multimedia Communication Systems, Prentice-Hall of India,.
- 2. Deven Shah, Ambavade, "Advanced Communication Networking"
- 3. Beherouz A Forouzan, "TCP /IP Protocol Suite", Tata McGraw Hill Education, 4th edition

Internal Assessment (IA):

Two tests must be conducted which should cover at least 80% of the syllabus. The average marks of both the test will be considered as final IA marks

- 1. Question paper will consist of 6 questions, each of 20 marks.
- 2. Total 4 questions need to be solved.
- 3. Question No.1 will be compulsory and based on entire syllabus wherein sub questions of 2 to 5 marks will be asked.
- 4. Remaining questions will be selected from all the modules

		Teaching Scheme			Credits Assigned				
Course Code	Course Name	Theory	Practical and Oral	Tutorial	Theory	TW/Practical and Oral	Tutorial	Total	
ELDO802	Industrial Internet of Things	03	-	-	03	-	-	03	

Subject Code		Examination Scheme									
		Theory Marks									
	Subject Name	Internal assessment									
		Test 1	Test 2	Avg of Test 1 and Test 2	End Sem. Exam	Exam duration Hours	Term Work	Practical and Oral	Total		
ELDO802	Industrial Internet of Things	20	20	20	80	03	-	-	100		

Pre-Requisites: Internet of things, Web technologies, Industrial Automation

Course Objectives:

- 1. To learn and understand the importance of IoT in Industrial applications.
- 2. To understand how IoT has become a game changer in the new economy where the customers are looking for integrated value.
- 3. To apply the IoT concepts in building solutions to Industrial problems.
- 4. To learn and understand the tools and techniques that enable IoT solutions and Security aspects.

Course Outcomes:

At the end of this course the student will be able to:

- 1. Discover key IIoT concepts including identification, sensors, localization, wireless protocols, data storage and security
- 2. Explore IoT technologies, architectures, standards and regulation
- 3. Apply IoT Protocols for Industrial automation/applications
- 4. Explain the need of IoT in Industrial environment & Security aspects of IoT
- 5. Explain the new concepts for data logging and analytics

Module No.	Unit No.	Contents	Hrs.
1		Introduction & Architecture	03
	1.1	What is IIoT and the Connected world?	
	1.2	SCADA Vs. IoT	
	1.3	Architecture of IIoT	
	1.4	IoT node, Challenges of IIoT	
2		IIT Components	08
	2.1	Fundamentals of Control System: Introduction, Components, Closed loop & Open loop system.	
	2.2	Sensors and Interfacing: Introduction to Sensors, Classification, Role of Sensors in IIoT, Various types of Sensors, Special requirements for IIoT sensors	
	2.3	Concepts of Normally Open/ Normally Closed I/O, Analog controlled Valves eg. Current to Pressure Converters.	
	2.3	Role of Actuators, Types of Actuators.	
	2.4	Hardwire the sensors with different protocols such as HART, MODBUS-Serial & Parallel, Ethernet, BACnet, Current, M2M etc.	
3		Communication Protocols	08
	3.1	RS485/RS232 Communication Protocols MODBUS RTU Vs. MODBUS TCP/IP Importance of using MODBUS in IIOT Applications	
	3.2	Communication Protocols: IEEE 802.15.4, ZigBee, Z Wave, Bluetooth, BLE, NFC, RFID	
	3.3	Protocols converters: USB to RS485, 4-20mA to RS485, MQTT vs. MQTTS	
	3.4	Cloud / Server architectural requirements for IIOT Applications, Internet vs. Intranet	
4		Control & Supervisory Level of Automation	06
	4.1	Programmable logic controller (PLC)	
	4.2	Control signal introduction, Digital I/O, Analog I/O, 4-20mA systems	
	4.3	Supervisory Control & Data Acquisition (SCADA)	1
	4.4	Need of Human machine Interface (HMI) in Automation	1
	4.5	Basics of Enterprise Resource Planning (ERP) System & Manufacturing Execution System (MES)	
5		Security Issues in IIOT	08
	5.1	Vulnerabilities of IoT, Privacy, Security requirements, Threat analysis	
	5.2	IoT Security tomography and layered attacker model,	
	5.3	Security model for IoT, Network security techniques Management aspects of cyber security.	
6		Applications of IIOT	06

6.1	Case study of Smart Energy Monitoring Application	
6.2	Case study of Chemical Tank Level Monitoring application through	
	HMI	
6.3	Case study on IIOT cloud integration with Microsoft Azure, AWS	
	& other cloud services like Ubidots or Thingspeak	
	Total	39

- 1. Introduction to Industrial Internet of Things and Industry 4.0, 1st Edition, Sudip Misra, CRC Press.
- 2. Practical Industrial Internet of Things Security: A practitioner's guide to securing connected Industries, Sravani Bhattacharjee.
- 3. Building the Internet of Things with IPv6 and MIPv6: The Evolving World of M2M Communications, by Daniel Minoli, Bernd Scholz-Reiter, Florian, Willy Publication.
- 4. Architecting the Internet of Things, by Florian Michahelles, Springer, 2011.

Reference Books:

- 1. The Internet of Things in the Industrial Sector, Mahmood, Zaigham (Ed.), Springer Publication.
- 2. Industrial Internet of Things: Cyber manufacturing System, Sabina Jeschke, Christian Brecher, Houbing Song, Danda B. Rawat, Springer Publication.
- 3. Industrial IoT Challenges, Design Principles, Applications, and Security by Ismail Butun (Editor), Springer Publications.

Internal Assessment (IA):

Two tests must be conducted which should cover at least 80% of syllabus. The average marks of both the test will be considered as final IA marks

- 1. Question paper will consist of 6 questions, each of 20 marks.
- 2. Total 4 questions need to be solved.
- 3. Question No.1 will be compulsory and based on entire syllabus wherein subquestions of 2 to 5 marks will be asked.
- 4. Remaining questions will be selected from all the modules.

		Teaching Scheme			Credits Assigned				
Course Code	Course Name	Theory	Practical and Oral	and Tutorial		TW/Practical and Oral	Tutorial	Total	
ELDO802	System on Chip	03			03			03	

Subject Code	Subject Name	Examination Scheme										
				Theory M								
		Internal assessment					Term	Practical				
		Test 1	Test 2	Avg of Test 1 and Test 2	End Sem. Exam	Exam duration Hours	Work	and Oral	Total			
ELDO802	System on Chip	20	20	20	80	3			100			

Course Objectives:

- 1. To know the basic concepts of System on Chip
- 2. To understand SoC design with respect to Processor Architecture, Memory, Interconnect and Tradeoffs
- 3. To be familiar with basics of SoC Customization and Configuration

Course Outcomes:

After successful completion of the course students will be able to:

- 1. **Understand overview of SoC System Architecture**
- 2. Select Processor for a SoC
- 3. **Develop** knowledge of memory and interconnect design for SoC
- 4. **Apply** the knowledge of design tradeoffs for optimized SoC performance
- 5. **Describe** SoC Customization and Configuration

Note: The action verbs according to Bloom's taxonomy are highlighted in bold.

Module No		Detailed Contents	Hrs.						
	Intr	oduction to SoC and System Approach							
	1.1	Overview of System Architecture: Components of a System: Processor, Memory and Interconnects, Basic SoC Model, Hardware and Software: Programmability versus Performance							
1	1.2	Processor Architectures: Functional view approach, Architectural view approach	8						
	1.3	Memory and Addressing: Architecture of Memory and Memory for SoC operating Systems							
	1.4	System Interconnects: Bus based and NoC based interconnect Approach An Approach for SOC Design							
	Proc	essor Architecture for SoC							
	2.1	Processor Selection: Overview and Processor Core Selection							
2	2.2	Basic concepts in Processor Microarchitecture; Basic elements in Instruction Handling: Decoding, Bypassing and Executionunit	6						
	2.3	Introduction to Robust Architectures							
	Desi	gn Tr <mark>ade off and</mark> minimiz <mark>ing</mark> delays and cost							
	3.1	Design Tradeoff: Time, Area and Power, reliability and Configurability,	_						
3	3.2	Buffers: Minimizing Pipeline Delays	6						
	3.3	Branches: Reducing Branch Cost							
	Men	nory Design							
4	4.1	Overview: Outline for Memory Design, SoC external Flash Memory And internal memory placement, Size tradeoff	8						
	4.2	Scratch pad and Cache Organization: Write Policies, Strategies for Line Replacement at miss time, Multilevel Caches, L1-Icache L1-Dcache	O						
	4.3	Memory Address Translation: Translation of Virtual to Real, TLB							
		rconnect Design							
5	5.1	Overview of Interconnect Architectures	6						
	5.2	Bus Architectures: Arbitration, Bridge and Bus Structure	U						
	5.3 Standard Buses: AMB Aand Core Connect Bus								
	Customization and Configuration								
6	6.1	Introduction: Estimating Effectiveness of Customization	5						
	6.2	Overview of SoC Customization							
	6.3	Customizing Instruction Processors Introduction to Reconfigurable concept							
	0.4	Total	39						
L		1 Utai	33						

- 1. Michael J. Flynn and Wayne Luk, Computer System Design System-on-Chip, Wiley India Pvt. Ltd.
- 2. SteveFurber, ARM System on Chip Architecture,2ndEdition,2000, Addison Wesley Professional

Reference Books:

- 1. Ricardo Ries, Design of System on a Chip: Devices and Components, 1stEdition, 2004, Springer
- 2. Jason Andrews, Co-Verification of Hardware and Software for ARM System on Chip Design (Embedded Technology), Newnes, BK and CDROM.
- 3. Prakash Rashinkar, Peter Paterson and Leena Singh L, System on Chip Verification Methodologies and Techniques, 2001, Kluwer Academic Publishers

Internal Assessment (IA):

Two tests must be conducted which should cover at least 80% of syllabus. The average marks of both the test will be considered as final IA marks

- 1. Question paper will consist of 6 questions, each of 20 marks.
- 2. Total 4 questions need to be solved.
- 3. Question No.1 will be compulsory and based on entire syllabus wherein sub questions of 2 to 5 marks will be asked.
- 4. Remaining questions will be selected from all the modules

	Course Name	Te	aching Sch	eme	Credits Assigned				
Course Code		Theory	Practical and Oral	Tutorial	Theory	TW/Practical and Oral	Tutorial	Total	
ELDO802	IC Technology	03		1	03			03	

Subject Code		Examination Scheme									
			1	Theory	Marks						
	Subject Name	Internal assessment									
		Test 1	Test 2	Avg of Test 1 and Test 2	End Sem. Exam	Exam duration Hours	Term Work	Practical and Oral	Total		
ELDO802	IC Technology	20	20	20	80	3			100		

Preamble:

This course enables students to understand semiconductor manufacturing requirements and various techniques for crystal growth and will get clear understanding of various MOS fabrication processes along with CMOS fabrication process flow. Students will be able to design layouts of MOS based Circuits.

Course Objectives:

- 1. To provide knowledge of fundamental building blocks of IC fabrication
- 2. To design basic CMOS circuit layouts using Lambda design rules
- 3. To be familiar with various VLSI technologies and novel devices

Course Outcome:

After successful completion of the course students will be able to:

- 1. **Explain** crystal growth techniques
- 2. **Demonstrate** a clear understanding of various MOS fabrication processes
- 3. **Discuss** CMOS fabrication process flow
- 4. **Design** basic CMOS circuits with layout
- 5. **Study** various VLSI technologies and novel devices

Note: The action verbs according to Bloom's taxonomy are highlighted in bold.

Module No.	Unit No.	Contents	Hrs.
1		Semiconductor manufacturing requirements and Crystal growth techniques	06
	1.1	Semiconductor Manufacturing: Semiconductor technology trend, Clean rooms, Wafer cleaning and Gettering	
	1.2	Crystal growth techniques: Czochralski growth, Float Zone growth, Bridgman growth of GaAs, Wafer Preparation and specifications	
2		Semiconductor Device Fabrication Processes-1 (Epitaxy, Oxidation and Deposition)	08
	2.1	Epitaxy: Introduction to Epitaxy concept	
	2.2	Silicon Oxidation: Thermal oxidation process, Kinetics of growth, Properties of Silicon Dioxide, Oxide Quality Device Isolation: LOCOS, Shallow Trench Isolation (STI)	
	2.3	Deposition: Physical Vapor Deposition-Evaporation and Sputtering systems, Chemical Vapor Deposition: APCVD, LPCVD, PECVD systems	
3		Semiconductor Device Fabrication Processes-2 (Impurity incorporation, Pattern Transfer and Contacts)	10
	3.1	Diffusion: Nature of diffusion, Diffusion in a concentration gradient, diffusion Equation, diffusion systems Ion Implantation: Penetration range-Nuclear& Electronic stopping and Range, Implantation damage, Annealing-Rapid thermal annealing, Ion implantation systems.	
	3.2	Etching: Basic concepts and Classification Lithography: Introduction to Lithography process, Types of Photoresist, Types of Lithography: Electron beam, Ion beam and X-ray lithography	
	3.3	Metallization and Contacts: Introduction to Metallization, Schottky contacts and Ohmic contacts	
4		CMOS Process Flow and Design rules	08
-	4.1	CMOS Process Flow:N well, P-well and Twin tub, CMOS Latch Up	•
	4.2	Design rules : Layout of MOS based circuits (gates and combinational logic), Buried and Butting Contact	
5		VLSI Technologies	04
	5.1	SOI Technology: SOI structures, fabrication methods and features	
	5.2	Advanced Technologies: low κ and high κ, BiCMOS, Introduction to MESFET Technology	
6	6	Novel Devices	03
	6.1	Multigate Devices: Various multigate device configurations-double gate, triple gate (FinFET) and Gate All Around (Nanowire).	
	6.2	Nanowire: Concept, VLSI method of fabrication, Nanowire FETs	
	6.3	CNT FET: Introduction to Graphene and CNTFET structure	
		Total	39

- 1. James D. Plummer, Michael D. Deal and Peter B. Griffin, "Silicon VLSI Technology", Pearson, Indian Edition.
- 2. Sorab K. Gandhi, "VLSI Fabrication Principles", Wiley, StudentEdition

Reference Books:

- 1. Stephen A. Campbell, "The Science and Engineering of Microelectronic Fabrication", Oxford University Press, 2nd Edition
- 2. G. S. May and S. M. Sze, "Fundamentals of Semiconductor Fabrication", Wiley, First Edition
- 3. Kerry Bernstein and N. J. Rohrer, "SOI Circuit Design Concepts", Kluwer Academic Publishers, 1st edition.
- 4. Jean-Pierre Colinge, "FinFETs and Other Multigate Transistors", Springer, 1st edition

Internal Assessment (IA):

Two tests must be conducted which should cover at least 80% of syllabus. The average marks of both the test will be considered as final IA marks

- 1. Question paper will consist of 6 questions, each of 20 marks.
- 2. Total 4 questions need to be solved.
- 3. Question No.1 will be compulsory and based on entire syllabus wherein sub questions of 2 to 5 marks will be asked.
- 4. Remaining questions will be selected from all the modules

Subject code	Subject Name	Teacl	hing sch	eme	Credit assigned				
ILO8021	Project Management (abbreviated as PM)	Theory	Pract.	Tut.	Theory	Pract.	Tut.	Total	
		3	-	1	3	-	1	3	

	Subject Name	Examin <mark>atio</mark> n scheme								
Sub Code		Theory (out of 100)					Pract.		Total	
		Internal Assessment			End sem	Term	Oral			
		Test1	Test2	Avg.	Exam		Orai			
ILO8021	Project Management	20	20	20	80	-	-	-	100	

Course Objectives	 To familiarize the students with the use of a structured methodology/approach for each and every unique project undertaken, including utilizing project management concepts, tools and techniques. To appraise the students with the project management life cycle and make them knowledgeable about the various phases from project initiation through closure.
Course Outcomes	 Student will be able to 1. Apply selection criteria and select an appropriate project from different options. 2. Write work break down structure for a project and develop a schedule based on it. 3. Identify opportunities and threats to the project and decide an approach to deal with them strategically. 4. Use Earned value technique and determine & predict status of the project. 5. Capture lessons learned during project phases and document them for future reference

Module	Contents	Hours
1	Project Management Foundation: Definition of a project, Project	5
	Vs Operations, Necessity of project management, Triple constraints,	
	Project life cycles (typical & atypical) Project phases and stage gate	
	process. Role of project manager. Negotiations and resolving	
	conflicts. Project management in various organization structures. PM	
	knowledge areas as per Project Management Institute (PMI).	
2	Initiating Projects: How to get a project started, Selecting project	6
	strategically, Project selection models (Numeric /Scoring Models and	
	Non-numeric models), Project portfolio process, Project sponsor	
	and creating charter; Project proposal. Effective project team,	
	Stages of team development & growth (forming, storming, norming	
	& performing), team dynamics.	
3	Project Planning and Scheduling: Work Breakdown structure	8
	(WBS) and linear responsibility chart, Interface Co-ordination and	
	concurrent engineering, Project cost estimation and budgeting, Top	
	down and bottoms up budgeting, Networking and Scheduling	
	techniques. PERT, CPM, GANTT chart. Introduction to Project	
	Management Information System (PMIS).	
4	Planning Projects: Crashing project time, Resource loading and	6
	leveling, Goldratt's critical chain, Project Stakeholders and	
	Communication plan. Risk Management in projects: Risk	
	management planning, Risk identification and risk register.	
	Qualitative and quantitative risk assessment, Probability and impact	
	matrix. Risk response strategies for positive and negative risks	
5	Executing Projects: Planning monitoring and controlling cycle.	8
	Information needs and reporting, engaging with all stakeholders of	
	the projects. Team management, communication and project meetings.	
	Monitoring and Controlling Projects: Earned Value Management	
	techniques for measuring value of work completed; Using milestones	
	for measurement; change requests and scope creep. Project audit.	
	Project Contracting Project procurement management, contracting and	
	outsourcing,	
6	Project Leadership and Ethics: Introduction to project leadership,	6
	ethics in projects. Multicultural and virtual projects.	
	Closing the Project: Customer acceptance; Reasons of project	
	termination, Various types of project terminations (Extinction,	
	Addition, Integration, Starvation), Process of project termination,	
	completing a final report; doing a lessons learned analysis;	
	acknowledging successes and failures; Project management templates	
	and other resources; Managing without authority; Areas of further study.	
		1

Reference Books:

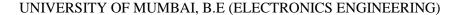
- 1. Jack Meredith & Samuel Mantel, Project Management: A managerial approach, Wiley India, 7^{th} Ed.
- 2. A Guide to the Project Management Body of Knowledge (PMBOK® Guide),

- 5th Ed, Project Management Institute PA, USA
- 3. Gido Clements, Project Management, Cengage Learning.
- 4. Gopalan, Project Management, , Wiley India
- 5. Dennis Lock, Project Management, Gower Publishing England, 9 th Ed.

Assessment:

Internal Assessment consists of two tests out of which; one should be compulsory class test (on minimum 02 Modules) and the other is either a class test or assignment on live problems or course project

- 1. Question paper will comprise of 6 questions, each carrying 20 marks.
- 2. Total four questions need to be solved.
- 3. Q.1 will be compulsory, based on entire syllabus wherein sub questions of 2 to 5 marks will be asked.
- 4. Remaining question will be randomly selected from all the modules.



Subject code	Subject Name	Teaching scheme			Credit assigned				
	Finance Management	Theory	Pract.	Tut.	Theory	Pract.	Tut.	Total	
ILO8022	O8022 Management (abbreviated as FM)	3	-	1	3	-	1	3	

Sub	Subject Name	Examination scheme									
		Tì	neory (o	ut of 1	00)		Pract.				
Code		Internal Assessment			End sem	Term work	and Oral	Oral	Total		
		Test1	Test2	Avg.	Exam		Orai				
ILO8022	Finance Management	20	20	20	80	-	-	-	100		

	 Overview of Indian financial system, instruments and market 						
Course	 Basic concepts of value of money, returns and risks, corporate 						
Objectives	finance, working capital and its management						
	Knowledge about sources of finance, capital structure, dividend policy						
~	Student will be able to						
Course							
Outcomes	1. Understand Indian finance system and corporate finance						
	2. Take investment, finance as well as dividend decisions						

Module	Contents	Hours
	Overview of Indian Financial System: Characteristics,	6
	Components and Functions of Financial System. Financial	
	Instruments: Meaning, Characteristics and Classification of Basic	
	Financial Instruments — Equity Shares, Preference Shares, Bonds-	
1	Debentures, Certificates of Deposit, and Treasury Bills. Financial	
	Markets: Meaning, Characteristics and Classification of Financial	
	Markets — Capital Market, Money Market and Foreign Currency	
	Market. Financial Institutions: Meaning, Characteristics and	
	Classification of Financial Institutions — Commercial Banks,	
	Investment-Merchant Banks and Stock Exchanges	
	Concepts of Returns and Risks: Measurement of Historical	6
	Returns and Expected Returns of a Single Security and a Two-	
	security Portfolio; Measurement of Historical Risk and Expected Risk	
2	of a Single Security and a Two-security Portfolio.	
2	Time Value of Money: Future Value of a Lump Sum, Ordinary	
	Annuity, and Annuity Due; Present Value of a Lump Sum,	
	Ordinary Annuity, and Annuity Due; Continuous Compounding and	
	Continuous Discounting.	
	Overview of Corporate Finance: Objectives of Corporate Finance;	9
3	Functions of Corporate Finance—Investment Decision, Financing	
	Decision, and Dividend Decision.	

	Financial Ratio Analysis: Overview of Financial Statements—									
	Balance Sheet, Profit and Loss Account, and Cash Flow Statement;									
	Purpose of Financial Ratio Analysis; Liquidity Ratios; Efficiency or									
	Activity Ratios; Profitability Ratios; Capital Structure Ratios;									
	Stock Market Ratios; Limitations of Ratio Analysis.									
4	Capital Budgeting: Meaning and Importance of Capital 10	0								
	Budgeting; Inputs for Capital Budgeting Decisions;									
	Investment Appraisal Criterion—Accounting Rate of									
	Return, Payback Period, Discounted Payback Period, Net Present									
	Value(NPV), Profitability Index, Internal Rate of Return (IRR), and									
	Modified Internal Rate of Return (MIRR) Working Capital									
	Management: Concepts of Meaning Working Capital;									
	Importance of Working Capital Management; Factors Affecting an									
	Entity's Working Capital Needs; Estimation of Working Capital									
	Requirements; Management of Inventories; Management of									
	Receivables; and Management of Cash and Marketable Securities.									

Reference Books:

- 1. Fundamentals of Financial Management, 13th Edition (2015) by Eugene F. Brigham and Joel F. Houston; Publisher: Cengage Publications, New Delhi.
- 2. Analysis for Financial Management, 10th Edition (2013) by Robert C. Higgins; Publishers: McGraw Hill Education, New Delhi.

 3. Indian Financial System, 9th Edition (2015) by M. Y. Khan; Publisher: McGraw Hill
- Education, New Delhi.
- 4. Financial Management, 11th Edition (2015) by I. M. Pandey; Publisher: S. Chand (G/L) & Company Limited, New Delhi.

Assessment:

Internal Assessment consists of two tests out of which; one should be compulsory class test (on minimum 02 Modules) and the other is either a class test or assignment on live problems or course project.

- 1. Question paper will comprise of 6 questions, each carrying 20 marks.
- 2. Total four questions need to be solved.
- 3. Q.1 will be compulsory, based on entire syllabus wherein sub questions of 2 to 5 marks will be asked.
- 4. Remaining question will be randomly selected from all the modules.

Subject code	Subject Name	Teacl	hing sch	eme	Credit assigned				
	Entrepreneurship	Theory	Pract.	Tut.	Theory	Pract.	Tut.	Total	
ILO8023	Development and Management (abbreviated as EDM)	3	-	-	3	-	-	3	

		Examination scheme								
Sub Code	Subject Name	Th	neory (o	ut of 10	00)		Pract			
		Internal Assessment			End sem	sem m		Ora 1	Tota l	
		Test	Test	Avg	Exa	work	Oral	_	_	
		1	2	•	m					
ILO802 3	Entrepreneurshi p Development and Management	20	20	20	80	-	-	-	100	

Course Objectives	 To acquaint with entrepreneurship and management of business Understand Indian environment for entrepreneurship Idea of EDP, MSME
	Student will be able to
Course	1. Understand the concept of business plan and ownerships
Outcomes	2. Interpret key regulations and legal aspects of entrepreneurship in India
	3. Understand government policies for entrepreneurs

Module	Contents								
1	Overview Of Entrepreneurship: Definitions, Roles and Functions/Values of Entrepreneurship, History of Entrepreneurship Development, Role of Entrepreneurship in the National Economy, Functions of an Entrepreneur, Entrepreneurship and Forms of Business Ownership Role of Money and Capital Markets in Entrepreneurial Development: Contribution of Government Agencies in Sourcing information for Entrepreneurship								
2	Business Plans And Importance Of Capital To Entrepreneurship: Preliminary and Marketing Plans, Management and Personnel, Start-up Costs and Financing as well as Projected Financial Statements, Legal Section, Insurance, Suppliers and Risks, Assumptions and Conclusion, Capital and its Importance to the Entrepreneur Entrepreneurship And Business Development: Starting a New Business, Buying an Existing Business, New Product Development, Business Growth and the Entrepreneur Law and its Relevance to	9							

	Business Operations	
	Women's Entrepreneurship Development, Social entrepreneurship-	5
3	role and need, EDP cell, role of sustainability and sustainable	
	development for SMEs, case studies, exercises	
	Indian Environment for Entrepreneurship: key regulations and	8
	legal aspects, MSMED Act 2006 and its implications, schemes and	
	policies of the Ministry of MSME, role and responsibilities of various	
4	government organisations, departments, banks etc., Role of State	
	governments in terms of infrastructure developments and support	
	etc., Public private partnerships, National Skill development Mission,	
	Credit Guarantee Fund, PMEGP, discussions, group exercises etc	
	Effective Management of Business: Issues and problems faced by	8
	micro and small enterprises and effective management of M and S	
5	enterprises (risk management, credit availability, technology	
	innovation, supply chain management, linkage with large industries),	
	exercises, e- Marketing	
	Achieving Success In The Small Business: Stages of the small	5
	business life cycle, four types of firm-level growth strategies, Options	
6	- harvesting or closing small business Critical Success factors of	
	small business	

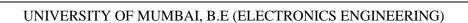
Reference Books:

- 1. Poornima Charantimath, Entrepreneurship development- Small Business Enterprise, Pearson
- 2. Education Robert D Hisrich, Michael P Peters, Dean A Shapherd, Entrepreneurship, latest edition, The McGrawHill Company
- 3. Dr TN Chhabra, Entrepreneurship Development, Sun India Publications, New Delhi
- 4. Dr CN Prasad, Small and Medium Enterprises in Global Perspective, New century Publications, New Delhi
- 5. Vasant Desai, Entrepreneurial development and management, Himalaya Publishing House
- 6. Maddhurima Lall, Shikah Sahai, Entrepreneurship, Excel Books
- 7. Rashmi Bansal, STAY hungry STAY foolish, CIIE, IIM Ahmedabad
- 8. Law and Practice relating to Micro, Small and Medium enterprises, Taxmann Publication Ltd.
- 9. Kurakto, Entrepreneurship- Principles and Practices, Thomson Publication
- 10. Laghu Udyog Samachar
- 11. www.msme.gov.in
- 12. www.dcmesme.gov.in
- 13. www.msmetraining.gov.in

Assessment:

Internal Assessment consists of two tests out of which; one should be compulsory class test (on minimum 02 Modules) and the other is either a class test or assignment on live problems or course project

- 1. Question paper will comprise of 6 questions, each carrying 20 marks.
- 2. Total four questions need to be solved.
- 3. Q.1 will be compulsory, based on entire syllabus wherein sub questions of 2 to 5 marks will be asked.
- 4. Remaining question will be randomly selected from all the modules.



Subject code	Subject Name	Teaching scheme			Credit assigned				
11 (1902)	Human Resource	Theory	Pract.	Tut.	Theory	Pract.	Tut.	Total	
ILO8024	Management (abbreviated as HRM)	3	-	-	3	-	-	3	

		Examination scheme								
Sub		Th	Internal		Theory (out of 100)		Term	Pract.		
Code	Subject Name				End sem		and Oral	Oral	Total	
		Test1	Test2	Avg.	Exam		Orai			
ILO8024	Human									
	Resource	20	20	20	80	-	-	-	100	
	Management									

	• To introduce the students with basic concepts, techniques and practices
	of the human resource management.
	• To provide opportunity of learning Human resource Management
	(HRM) processes, related with the functions, and challenges in the
	emerging perspective.
	• To familiarize the students about the latest developments, trends &
Course	different aspects of HRM.
Objectives	• To acquaint the student with the importance of behavioral skills, Inter-
	personal, inter-group in an organizational setting.
	• To prepare the students as future organizational change facilitators,
	stable leaders and managers, using the knowledge and techniques of
	Learner will be able to
	1. Gain knowledge and understand the concepts about the different aspects
	of the human resource management.
	2. Understand and tackle the changes and challenges in today's diverse,
	dynamic organizational setting and culture.
Course	3. Utilize the behavioral skill sets learnt, in working with different
Outcomes	people, teams & groups within the national and global environment.
	4. Apply the acquired techniques, knowledge and integrate it within the
	engineering/ non engineering working environment emerging as future
	engineers and managers.

Module	Contents	Hours
1	Introduction to HR: Human Resource Management- Concept, Scope and Importance, Interdisciplinary Approach Relationship with	05
	other Sciences, Competencies of HR Manager, HRM functions.	
	Human resource development (HRD): changing role of HRM -	
	Human resource Planning, Technological change, Restructuring and	
	rightsizing, Empowerment, TQM, Managing ethical issues.	
2	Organizational Behavior (OB): Introduction to OB Origin, Nature and	
	Scope of Organizational Behavior, Relevance to Organizational	
	Effectiveness and Contemporary issues, Personality: Meaning and Determinants of Personality, Personality development, Personality	
	Types, Assessment of Personality Traits for Increasing Self	
	Awareness, Perception: Attitude and Value, Effect of perception on	
	Individual Decision-making, Attitude and Behavior. Motivation:	
	Theories of Motivation and their Applications for Behavioral Change	
	(Maslow, Herzberg, McGregor); Group Behavior and Group	
	Dynamics: Work groups formal and informal groups and stages of	
	group development. Team Effectiveness: High performing teams,	
3	Team Roles, cross functional and self-directed team. Case study Organizational Structure & Design: Structure, size, technology,	06
3	Environment of organization; Organizational Roles & conflicts: Concept	00
	of roles; role dynamics; role conflicts and stress. Leadership: Concepts	
	and skills of leadership, Leadership and managerial roles, Leadership	
	styles and contemporary issues in leadership. Power and Politics:	
	Sources and uses of power; Politics at workplace, Tactics and strategies.	
4	Human resource Planning: Recruitment and Selection process,	05
	Job- enrichment, Empowerment - Job-Satisfaction, employee morale.	
	Performance Appraisal Systems: Traditional & modern methods, Performance Counseling, Career Planning. Training & Development:	
	Identification of Training Needs, Training Methods	
5	Emerging Trends in HR: Organizational development; Business	06
	Process Re-engineering (BPR), BPR as a tool for organizational	
	development, managing processes & transformation in HR.	
	Organizational Change, Culture, Environment, Cross Cultural	
	Leadership and Decision Making: Cross Cultural Communication and	
	diversity at work, Causes of diversity, managing diversity with	
	special reference to handicapped, women and ageing people, intra company cultural difference in employee motivation.	
6	HR & MIS: Need, purpose, objective and role of information system	10
o o	in HR, Applications in HRD in various industries (e.g.	
	manufacturing R&D, Public Transport, Hospitals, Hotels and service	
	industries Strategic HRM	
	Role of Strategic HRM in the modern business world, Concept	
	of Strategic Management Process, Approaches to	
	Strategic Decision Making; Strategic Intent – Corporate	
	Mission, Vision, Objectives and Goals	
	Labor Laws & Industrial Relations	
	Evolution of IR, IR issues in organizations, Overview of Labor Laws in	

India;	Industrial	Disputes	Act,	Trade	Unions	Act,	Shops	and
Establi	shments Ac	t						

Reference Books:

- 1. Stephen Robbins, Organizational Behavior, 16th Ed, 2013
- 2. V S P Rao, Human Resource Management, 3rd Ed, 2010, Excel publishing
- 3. Aswathapa, Human resource management: Text & cases, 6th edition, 2011
- 4. C. B. Mamoria and S V Gankar, Dynamics of Industrial Relations in India, 15th Ed, 2015, Himalaya Publishing, 15thedition, 2015
- 5. P. Subba Rao, Essentials of Human Resource management and Industrial relations, 5th Ed, 2013,
 - Himalaya Publishing
- 6. Laurie Mullins, Management & Organizational Behavior, Latest Ed, 2016, Pearson Publications

Assessment:

Internal Assessment consists of two tests out of which; one should be compulsory class test (on minimum 02 Modules) and the other is either a class test or assignment on live problems or course project

- 1. Question paper will comprise of 6 questions, each carrying 20 marks.
- 2. Total four questions need to be solved.
- 3. Q.1 will be compulsory, based on entire syllabus wherein sub questions of 2 to 5 marks will be asked.
- 4. Remaining question will be randomly selected from all the modules.

Subject code	Subject Name	Teacl	hing sch	eme		Credit a	ssigned	
	Professional Ethics and	Theory	Pract.	Tut.	Theory	Pract.	Tut.	Total
ILO8025	Corporate Social							
	Responsibility	3	_	_	3	_	_	3
	(abbreviated as							
	PECSR)							

		Examination scheme								
Sub		Tł	neory (o	ut of 1	00)		Pract.			
Code	Subject Name	_	nternal sessmei		End sem	Term work	and Oral	Oral	Total	
		Test1	Test2	Avg.	Exam		01442			
	Professional									
ILO8025	Ethics and	20	20	20	80		_	_	100	
11.00025	Corporate Social	20	20	20	80	_	_	_	100	
	Responsibility									

Course	To understand professional ethics in business
Objectives	To recognized corporate social responsibility
Course Outcomes	Student will be able to 1. Understand rights and duties of business 2. Distinguish different aspects of corporate social responsibility 3. Demonstrate professional ethics
	4. Understand legal aspects of corporate social responsibility

Module	Contents	Hours
1	Professional Ethics and Business: The Nature of Business Ethics;	04
	Ethical Issues in Business; Moral Responsibility and Blame;	
	Utilitarianism: Weighing Social Costs and Benefits; Rights and Duties	
	of Business	
2	Professional Ethics in the Marketplace: Perfect Competition; Monopoly Competition; Oligopolistic Competition; Oligopolies and Public Policy Professional Ethics and the Environment: Dimensions of Pollution and Resource Depletion; Ethics of Pollution Control; Ethics of Conserving Depletable Resources	08
3	Professional Ethics of Consumer Protection: Markets and Consumer Protection; Contract View of Business Firm's Duties to Consumers; Due Care Theory; Advertising Ethics; Consumer Privacy Professional Ethics of Job Discrimination: Nature of Job Discrimination; Extent of Discrimination; Reservation of Jobs.	06

4	Introduction to Corporate Social Responsibility: Potential Business Benefits—Triple bottom line, Human resources, Risk management, Supplier relations; Criticisms and concerns—Nature of business; Motives; Misdirection. Trajectory of Corporate Social Responsibility in India	05
5	Corporate Social Responsibility: Articulation of Gandhian Trusteeship Corporate Social Responsibility and Small and Medium Enterprises (SMEs) in India, Corporate Social Responsibility and Public-Private Partnership (PPP) in India	08
6	Corporate Social Responsibility in Globalizing India: Corporate Social Responsibility Voluntary Guidelines, 2009 issued by the Ministry of Corporate Affairs, Government of India, Legal Aspects of Corporate Social Responsibility—Companies Act, 2013.	08

Reference Books:

- 1. Business Ethics: Texts and Cases from the Indian Perspective (2013) by Ananda Das Gupta; Publisher: Springer.
- 2. Corporate Social Responsibility: Readings and Cases in a Global Context (2007) by Andrew Crane, Dirk Matten, Laura Spence; Publisher: Routledge.
- 3. Business Ethics: Concepts and Cases, 7th Edition (2011) by Manuel G. Velasquez; Publisher: Pearson, New Delhi.
- 4. Corporate Social Responsibility in India (2015) by Bidyut Chakrabarty, Routledge, New Delhi.

Assessment:

Internal Assessment consists of two tests out of which; one should be compulsory class test (on minimum 02 Modules) and the other is either a class test or assignment on live problems or course project

- 1. Question paper will comprise of 6 questions, each carrying 20 marks.
- 2. Total four questions need to be solved.
- 3. Q.1 will be compulsory, based on entire syllabus wherein sub questions of 2 to 5 marks will be asked.
- 4. Remaining question will be randomly selected from all the modules.

Subject code	Subject Name	Teacl	hing sch	eme		Credit a	ssigned	
	Research	Theory	Pract.	Tut.	Theory	Pract.	Tut.	Total
ILO8026	Methodology (abbreviated as RM)	3	-	-	3	-	-	3

		Examination scheme									
Sub	~	Tì	Theory (out of 100		Theory (out of 100)				Pract.		
Code	Subject Name		Internal Assessment			Term work	and Oral	Oral	Total		
		Test1	Test2	Avg.	Exam		Orai				
ILO8026	Research Methodology	20	20	20	80	-	-	-	100		

Course Objectives	 To acquaint students with identifying problems for research and develop research strategies To familiarize students with the techniques of data collection, analysis of data and interpretation
Course Outcomes 2	Student will be able to 1. Prepare a preliminary research design for projects in their subject matter areas 2. Accurately collect, analyze and report data 3. Present complex data or situations clearly

Module	Contents	Hours
1	Introduction and Basic Research Concepts: Research — Definition; Concept of Construct, Postulate, Proposition, Thesis, Hypothesis, Law, Principle. Research methods vs Methodology, Need of Research in Business and Social Sciences, Objectives of Research, Issues and Problems in Research, Characteristics of Research: Systematic, Valid, Verifiable, Empirical and Critical	10
2	Types of Research: Basic Research, Applied Research, Descriptive Research, Analytical Research, Empirical Research, Qualitative and Quantitative Approaches	08
3	Research Design and Sample Design: Research Design – Meaning, Types and Significance, Sample Design – Meaning and Significance Essentials of a good sampling Stages in Sample Design Sampling methods/techniques Sampling Errors	08
4	Research Methodology: Meaning of Research Methodology, Stages in Scientific Research Process a. Identification and Selection of Research Problem b. Formulation of Research Problem	08

	c. Review of Literature	
	d. Formulation of Hypothesis	
	e. Formulation of research Design	
	f. Sample Design	
	g. Data Collection	
	h. Data Analysis	
	i. Hypothesis testing and Interpretation of Data	
	j. Preparation of Research Report	
5	Formulating Research Problem: Considerations: Relevance,	04
	Interest, Data Availability, Choice of data, Analysis of data,	
	Generalization and Interpretation of analysis	
6	Outcome of Research: Preparation of the report on conclusion	04
	reached, Validity Testing & Ethical Issues, Suggestions and	
	Recommendation	

Reference Books:

- 1. Dawson, Catherine, 2002, Practical Research Methods, New Delhi, UBS Publishers Distributors.
- 2. Kothari, C.R., 1985, Research Methodology-Methods and Techniques, New Delhi, Wiley Eastern Limited.
- 3. Kumar, Ranjit, 2005, Research Methodology-A Step-by-Step Guide for Beginners, (2nded), Singapore, Pearson Education

Assessment:

Internal Assessment consists of two tests out of which; one should be compulsory class test (on minimum 02 Modules) and the other is either a class test or assignment on live problems or course project

- 1. Question paper will comprise of 6 questions, each carrying 20 marks.
- 2. Total four questions need to be solved.
- 3. Q.1 will be compulsory, based on entire syllabus wherein sub questions of 2 to 5 marks will be asked.
- 4. Remaining question will be randomly selected from all the modules.

Subject code	Subject Name	Teaching scheme			Credit assigned			
	IPR and	Theory	Pract.	Tut.	Theory	Pract.	Tut.	Total
ILO8027	Patenting (abbreviated as IPRP)	3	-	-	3	-	-	3

Sub	Subject Name	Examina <mark>tion schem</mark> e								
		Theory (out of 100)					Pract.			
Code		Internal Assessment			End sem	Term work	and Oral	Oral	Total	
		Test1	Test2	Avg.	Exam		Orai			
ILO8027	IPR and Patenting	20	20	20	80	-	-	-	100	

Course	To understand intellectual property rights protection system
	 To promote the knowledge of Intellectual Property Laws of India as well as International treaty procedures
Objectives	To get acquaintance with Patent search and patent filing procedure and
	• applications
	Student will be able to
	1. understand Intellectual Property assets
Course	2. assist individuals and organizations in capacity building
Outcomes	3. work for development, promotion, protection, compliance,
	and enforcement of Intellectual Property and Patenting

Module	Contents	Hours
Module		
1	Introduction to Intellectual Property Rights (IPR): Meaning of	05
	IPR, Different category of IPR instruments - Patents, Trademarks,	
	Copyrights, Industrial Designs, Plant variety protection,	
	Geographical indications, Transfer of technology etc.	
	Importance of IPR in Modern Global Economic Environment:	
	Theories of IPR, Philosophical aspects of IPR laws, Need for IPR,	
	IPR as an instrument of development	
2	Enforcement of Intellectual Property Rights: Introduction,	07
	Magnitude of problem, Factors that create and sustain	
	counterfeiting/piracy, International agreements, International	
	organizations (e.g. WIPO, WTO) active in IPR enforcement	
	Indian Scenario of IPR: Introduction, History of IPR in India,	
	Overview of IP laws in India, Indian IPR, Administrative	
	Machinery, Major international treaties signed by India, Procedure	
	for submitting patent and Enforcement of IPR at national level etc.	0.1
3	Emerging Issues in IPR: Challenges for IP in digital economy,	06
	e- commerce, human genome, biodiversity and traditional knowledge	
	etc.	
4	Basics of Patents: Definition of Patents, Conditions of	07
	patentability, Patentable and non-patentable inventions, Types of	

	patent applications (e.g. Patent of addition etc), Process Patent and	
	Product Patent, Precautions while patenting, Patent specification	
	Patent claims, Disclosures and non-disclosures, Patent rights and	
	infringement, Method of getting a patent	
5	Patent Rules: Indian patent act, European scenario, US scenario,	08
	Australia scenario, Japan scenario, Chinese scenario, Multilateral	
	treaties where India is a member (TRIPS agreement, Paris	
	convention etc.)	
6	Procedure for Filing a Patent (National and International):	07
	Legislation and Salient Features, Patent Search, Drafting and Filing	
	Patent Applications, Processing of patent, Patent Litigation, Patent	
	Publication etc, Time frame and cost, Patent Licensing, Patent	
	Infringement	
	Patent databases: Important websites, Searching international	
	databases	

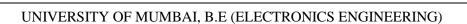
Reference Books:

- 1. Rajkumar S. Adukia, 2007, A Handbook on Laws Relating to Intellectual Property Rights in India, The Institute of Chartered Accountants of India
- 2. Keayla B K, Patent system and related issues at a glance, Published by National Working Group on Patent Laws
- 3. T Sengupta, 2011, Intellectual Property Law in India, Kluwer Law International
- 4. Tzen Wong and Graham Dutfield,2010, Intellectual Property and Human Development: Current Trends and Future Scenario, Cambridge University Press
- 5. Cornish, William Rodolph&Llewelyn, David. 2010, Intellectual Property: Patents, Copyrights, Trade Marks and Allied Right, 7th Edition, Sweet & Maxwell
- 6. LousHarns, 2012, The enforcement of Intellactual Property Rights: A Case Book, 3rd Edition, WIPO
- 7. PrabhuddhaGanguli, 2012, Intellectual Property Rights, 1st Edition, TMH
- 8. R Radha Krishnan & S Balasubramanian, 2012, Intellectual Property Rights, 1st Edition, Excel Books
- 9. M Ashok Kumar andmohdIqbal Ali, 2-11, Intellectual Property Rights, 2nd Edition, Serial Publications
- 10. KompalBansal and PraishitBansal, 2012, Fundamentals of IPR for Engineers, 1st Edition, BS Publications
- 11. Entrepreneurship Development and IPR Unit, BITS Pilani, 2007, A Manual on Intellectual Property Rights,
- 12. Mathew Y Maa, 2009, Fundamentals of Patenting and Licensing for Scientists and Engineers, World Scientific Publishing Company
- 13. N S Rathore, S M Mathur, PritiMathur, AnshulRathi, IPR: Drafting,Interpretation of Patent Specifications and Claims, New India Publishing Agency

Assessment:

Internal Assessment consists of two tests out of which; one should be compulsory class test (on minimum 02 Modules) and the other is either a class test or assignment on live problems or course project

- 1. Question paper will comprise of 6 questions, each carrying 20 marks.
- 2. Total four questions need to be solved.
- 3. Q.1 will be compulsory, based on entire syllabus wherein sub questions of 2 to 5 marks will be asked.
- 4. Remaining question will be randomly selected from all the modules.



Subject code	Subject Name	Teaching scheme			Credit assigned			
11 00000	Digital Business	Theory	Pract.	Tut.	Theory	Pract.	Tut.	Total
ILO8028	Management (abbreviated as DBM)	3	-	-	3	-	-	3

	Subject Name	Examin <mark>ati</mark> on sche <mark>me</mark>								
Sub		Theory (out of 100)					Pract.			
Code		Internal Assessment			End sem	Term work	and Oral	Oral	Total	
		Test1	Test2	Avg.	Exam		0141			
ILO8028	Digital Business Management	20	20	20	80	1	-	ı	100	

	To familiarize with digital business concept
Course	To acquaint with E-commerce
Objectives	 To give insights into E-business and its strategies
	Student will be able to
	1. Identify drivers of digital business
Course	2. Illustrate various approaches and techniques for E-business
Outcomes	and management
	3. Prepare E-business plan

Module	Contents	Hours
1	Introduction to Digital Business: Introduction, Background	09
	and current status, E-market places, structures, mechanisms,	
	economics and impacts Difference between physical economy and	
	digital economy, Drivers of digital business- Big Data &	
	Analytics, Mobile, Cloud Computing, Social media, BYOD, and	
	Internet of Things(digitally intelligent machines/services)	
	Opportunities and Challenges in Digital Business,	

2	Overview of E-Commerce: E-Commerce- Meaning, Retailing in e- commerce-products and services, consumer behavior, market research and advertisement B2B-E-commerce-selling and buying in private e- markets, public B2B exchanges and support services, e-supply chains, Collaborative Commerce, Intra business EC and Corporate portals Other E-C models and applications, innovative EC System-From E- government and learning to C2C, mobile commerce and pervasive computing EC Strategy and Implementation-EC strategy and global EC, Economics and Justification of EC, Using Affiliate marketing to promote your e-commerce business, Launching a successful online business and EC project, Legal, Ethics and Societal impacts of EC	06
3	Digital Business Support services: ERP as e —business backbone, knowledge Tope Apps, Information and referral system, Application Development: Building Digital business Applications and Infrastructure	06
4	Managing E-Business-Managing Knowledge, Management skills for e-business, Managing Risks in e -business, Security Threats to e-business -Security Overview, Electronic Commerce Threats, Encryption, ryptography, Public Key and Private Key Cryptography, Digital Signatures, Digital Certificates, Security Protocols over Public Networks: HTTP, SSL, Firewall as Security Control, Public	06
5		04
6	M Materializing e-business: From Idea to Realization-Business plan preparation Case Studies and presentations	08

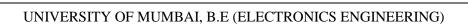
Reference Books:

- 1. A textbook on E-commerce, Er Arunrajan Mishra, Dr W K Sarwade, Neha Publishers & Distributors, 2011
- 2. E-commerce from vision to fulfilment, Elias M. Awad, PHI-Restricted, 2002
- 3. Digital Business and E-Commerce Management, 6th Ed, Dave Chaffey, Pearson, August 2014
- 4. Introduction to E-business-Management and Strategy, Colin Combe, ELSVIER, 2006
- 5. Digital Business Concepts and Strategy, Eloise Coupey, 2nd Edition, Pearson
- 6. Trend and Challenges in Digital Business Innovation, Vinocenzo Morabito, Springer
- 7. Digital Business Discourse Erika Darics, April 2015, Palgrave Macmillan
- 8. E-Governance-Challenges and Opportunities in : Proceedings in 2nd International Conference theory and practice of Electronic Governance
- 9. Perspectives the Digital Enterprise –A framework for Transformation, TCS consulting journal Vol.5
- 10. Measuring Digital Economy-A new perspective DOI:10.1787/9789264221796-en OECD Publishing

Assessment:

Internal Assessment consists of two tests out of which; one should be compulsory class test (on minimum 02 Modules) and the other is either a class test or assignment on live problems or course project

- 1. Question paper will comprise of 6 questions, each carrying 20 marks.
- 2. Total four questions need to be solved.
- 3. Q.1 will be compulsory, based on entire syllabus wherein sub questions of 2 to 5 marks will be asked.
- 4. Remaining question will be randomly selected from all the modules.



Subject code	Subject Name	Teaching scheme			Credit assigned				
ILO8029	Environmental Management	Theory	Pract.	Tut.	Theory	Pract.	Tut.	Total	
	Management (abbreviated as EVM)	3	-	-	3	-	-	3	

	Subject Name	Examination scheme								
Sub Code		Tì	neory (o	ut of 1	00)		Pract.			
		Internal Assessment			End sem	Term work	and Oral	Oral	Total	
		Test1	Test2	Avg.	Exam		Orai			
ILO8029	Environmental Management	20	20	20	80	-	-	-	100	

Course Objectives	 Understand and identify environmental issues relevant to India and global concerns Learn concepts of ecology
	Familiarise environment related legislations
	Student will be able to
Course	1. Understand the concept of environmental management
Outcomes	2. Understand ecosystem and interdependence, food chain etc.
	3. Understand and interpret environment related legislations

Module	Contents	Hours
1	Introduction and Definition of Environment: Significance of Environment Management for contemporary managers, Career opportunities. Environmental issues relevant to India, Sustainable Development, the Energy scenario.	10
2	Global Environmental concerns: Global Warming, Acid Rain, Ozone Depletion, Hazardous Wastes, Endangered life-species, Loss of Biodiversity, Industrial/Man-made disasters, Atomic/Biomedical hazards, etc.	06
3	Concepts of Ecology: Ecosystems and interdependence between living organisms, habitats, limiting factors, carrying capacity, food	05
4	Scope of Environment Management, Role & functions of Government as a planning and regulating agency. Environment Quality Management and Corporate Environmental Responsibility	10
5	Total Quality Environmental Management, ISO-14000, EMS certification.	05

6	General overview of major legislations like Environment Protection Act, Air (P & CP) Act, Water (P & CP) Act, Wildlife Protection	03
	Act, Forest Act, Factories Act, etc.	

Reference Books:

- 1. Environmental Management: Principles and Practice, C J Barrow, Routledge Publishers London, 1999
- 2. A Handbook of Environmental Management Edited by Jon C. Lovett and David G. Ockwell, Edward Elgar Publishing
- 3. Environmental Management, T V Ramachandra and Vijay Kulkarni, TERI Press
- 4. Indian Standard Environmental Management Systems Requirements With Guidance For Use, Bureau Of Indian Standards, February 2005
- 5. Environmental Management: An Indian Perspective, S N Chary and Vinod Vyasulu, Maclillan India, 2000
- 6. Introduction to Environmental Management, Mary K Theodore and Louise Theodore, CRC Press Environment and Ecology, Majid Hussain, 3rd Ed. Access Publishing.2015

Assessment:

Internal Assessment consists of two tests out of which; one should be compulsory class test (on minimum 02 Modules) and the other is either a class test or assignment on live problems or course project

- 1. Question paper will comprise of 6 questions, each carrying 20 marks.
- 2. Total four questions need to be solved.
- 3. Q.1 will be compulsory, based on entire syllabus wherein sub questions of 2 to 5 marks will be asked.
- 4. Remaining question will be randomly selected from all the modules.

Subject Code	Subject Name	Tea	aching Sche	me	Credits Assigned				
		Theory	Practical	Tutorial	Theory	Practical	Tutorial	Total	
ELL801	Industrial Automation Lab		02			01		01	

		Examination Scheme								
	Subject Name			Theory I						
Subject		Inter	rnal ass	sessment			Term	Practical/		
Code		Test 1	Test 2	Avg of Test 1 and Test 2	End Sem. Exam	Exam duration Hours	Work	Oral	Total	
ELL801	Industrial Automation Lab				-	-	25	25	50	

At least six experiments and two assignments covering the entire syllabus of ELC801 (Industrial Automation) should be set to have well predefined inference and conclusion. The experiments should be student centric and attempt should be made to make experiments more meaningful, interesting. Simulation experiments are also encouraged. Experiments must be graded from time to time. The grades should be converted into marks as per the Credit and Grading System manual and should be added and averaged. The grading and term work assessment should be done based on this scheme. The final certification and acceptance of term work ensures satisfactory performance of laboratory work and minimum passing marks in term work. Practical/Oral exams will be based on the entire syllabus.

Course Outcomes:

After successful completion of the course students will be able to:

- 1. **Describe** automation, need, importance and applications in industry and **design**proportional, integral and derivative controller
- 2. **Develop** PLC programs using LD instructions for any batch process application
- 3. Use Function Block Diagram to simulate analog and digital functions of any process
- 4. **Design** graphical user interface for any SCADA applications
- 5. **Discuss** the role of database, alarm management system, ERP and MES
- 6. **Recognize** the need of safety instrumented system

Suggested List of Experiments

Sr. No.	Experiment Title
1	Study/ Simulate proportional, integral and derivative controller
2	Processing of sensor signals by the PLC to drive various end effectors such as pneumatic/electric/hydraulic
3	Develop PLC programs for minimum 2 applications e.g Heating, mixing, car parking, elevator system, traffic control system etc.
4	Simulate analog and digital function blocks of DCS using Functional Block Diagram
5	Develop graphical user interface (GUI) for any continuous or batch process plant
6	Develop GUI for any one application using SCADA software
7	Assignment/Exercise based on Automation Fundamentals
8	Assignment/Exercise based on DCS Displays and hierarchical computer control
9	Assignment /Exercise based on SCADA
10	Assignment/Exercise based on Database and Alarm management/MES/ERP
11	Assignment/Exercise based on Safety Instrumented System

Note: Experiments can be performed online using simulation software as well as hardware.

Note:

Suggested List of Experiments is indicative. However, flexibility lies with individual course instructors to design and introduce new, innovative and challenging experiments, (limited to maximum 30% variation to the suggested list) from within the curriculum, so that the fundamentals and applications can be explored to give greater clarity to the students and they can be motivated to think differently.

Subject	Subject	Tea	aching Sche	eme	Credits Assigned				
Code	Name	Theory	Practical	Tutorial	Theory	Practical	Tutorial	Total	
ELL802	Micro- Electro- Mechanical- Systems Laboratory		02			01		01	

	Subject Name	Examination Scheme								
				Theory 1						
Subject		Internal assessment					m	Practical		
Code		Test 1	Test 2	Avg of Test 1 and Test 2	End Sem. Exam	Exam duration Hours	Term Work	And Oral	Total	
ELL802	Micro-Electro- Mechanical- Systems Laboratory						25	25	50	

At least 07 experiments and 01 Case Study covering the entire syllabus of ELL802 (Micro-Electro-Mechanical-Systems Laboratory) should be set to have well predefined inference and conclusion. The experiments should be student centric and attempt should be made to make experiments more meaningful, interesting. Simulation experiments are also encouraged. Experiments must be graded from time to time. The grades should be converted into marks as per the Credit and Grading System manual and should be added and averaged. The grading and term work assessment should be done based on this scheme. The final certification and acceptance of term work ensures satisfactory performance of laboratory work and minimum passing marks in term work. Practical and Oral exams will be based on the entire syllabus.

Course Outcomes:

After successful completion of the course students will be able to:

- 1. **Analyse** MEMS devices behaviour.
- 2. **Design** a performance specification for MEMS Devices based on the applications
- 3. **Develop** A clear understanding of how a MEMS device will function
- 4. **Evaluate** The performance parameters of MEMS device in time and frequency domain
- 5. **Design** A stable MEMS device for a typical application

Note: The action verbs according to Bloom's taxonomy are highlighted in bold.

Suggested List of Experiments

Sr. No.	Experiment Title
1	Design electro-statically actuated cantilever.
2	Design bimorph cantilever which act as pressure sensor.
3	Dynamic analysis of Beam
4	Find the tip deflection of the cantilever with different types of load.
5	Find the tip deflection of the cantilever in sweep analysis
6	Model and simulate Electro-mechanical actuator. Do dc and transient analysis.
7	Design the geometry of MEMS and find performance characteristics such as resonant frequency, deflection per voltage or temperature.
8	Simulate the harvested electrical power from mechanical vibrations using piezoelectric cantilever beam
9	Model and simulate MEMS accelerometer
10	Simulate the dynamic behaviour of pressure sensor.

Note: Faculty members are required to take Case study of MEMS based devices and ask students to submit complete report covering fabrication issues, materials, characterization and applications of the MEMS devices under case study.

Note:

Suggested List of Experiments is indicative. However, flexibility lies with individual course instructors to design and introduce new, innovative and challenging experiments, (limited to maximum 30% variation to the suggested list) from within the curriculum, so that the fundamentals and applications can be explored to give greater clarity to the students and they can be motivated to think differently.

Subject	Subject	Tea	aching Sche	me	Credits Assigned				
Code	Name	Theory	Practical	Tutorial	Theory	Practical	Tutorial	Total	
ELL802	Web Design Lab		02			01		01	

		Examination Scheme									
	Subject Name			Theory N							
Subject Code		Internal assessment			-	-	Term	Practical			
Couc		Test 1	Test 2	Avg of Test 1 and Test 2	End Sem. Exam	Exam duration Hours	Work	And Oral	Total		
ELL802	Web Design Lab						25	25	50		

Term work will consist of lab experiments testing all the technologies according to the syllabus of subject Web Design (ELDO801) through solving an appropriate problem. Students are expected to pick up one case study/Mini Project on innovative solution to real world problem and perform all the experiments based on that.

Experiments must be graded from time to time. The grades should be converted into marks as per the Credit and Grading System manual and should be added and averaged. The grading and term work assessment should be done based on this scheme. The final certification and acceptance of term work ensures satisfactory performance of laboratory work and minimum passing marks in term work. Practical and Oral exams will be based on the entire syllabus.

Course Outcomes:

After successful completion of the course students will be able to:

- 1. **Design** static web pages using HTML5.
- 2. **Design** the layout of web pages using CSS3.
- 3. **Apply** the concepts of client side validation and scripts to static web pages using JavaScript and ReactJS.
- 4. **Build** responsive web pages using front-end framework Bootstrap.
- 5. **Build** dynamic web pages using server side scripting.
- 6. **Develop** a web application using appropriate web development framework.

Suggested List of Experiments

Sr. No.	Experiment Title
1	Installation and Setting of LAMP / WAMP / XAMP
2	Develop a Prototype of the selected problem statement (UI and UX).
3	Design and Implement web pages using HTML5 and CSS3 on the selected problem statement.
4	Design Form using JavaScript/HTML/ReactJS with client side validations on the selected problem statement.
5	Design Interactive web pages using PHP (any framework) with database connectivity to MySQL on the selected problem statement.
6	Design and Implement web pages with PHP and Ajax on the selected problem statement.
7	Enhance the web page designed in experiment number 2 using bootstrap.
8	Mini Project on innovative problem statement.

Note:

Suggested List of Experiments is indicative. However, flexibility lies with individual course instructors to design and introduce new, innovative and challenging experiments, (limited to maximum 30% variation to the suggested list) from within the curriculum, so that the fundamentals and applications can be explored to give greater clarity to the students and they can be motivated to think differently.

Subject Code	Subject Name	Tea	aching Sche	eme	Credits Assigned				
		Theory Practical Tutorial			Theory	Practical	Tutorial	Total	
ELL802	Advanced Power Electronics Lab		02	1	1	01		01	

		Examination Scheme									
				Theory		Practical					
Subject Code	Subject Name	Internal assessment			End	Exam duration Hours	Term Work	And Oral	Total		
		Test 1	Test 2	Avg of Test 1 and Test 2	Sem. Exam						
ELL802	Advanced Power Electronics Lab						25	25	50		

At least 10 experiments covering the entire syllabus of ELL802 (Advanced Power Electronics) should be set to have well predefined inference and conclusion. The experiments should be student centric and attempt should be made to make experiments more meaningful, interesting. Simulation experiments are also encouraged. Experiment must be graded from time to time. The grades should be converted into marks as per the Credit and Grading System manual and should be added and averaged. The grading and term work assessment should be done based on this scheme. The final certification and acceptance of term work ensures satisfactory performance of laboratory work and minimum passing marks in term work. Practical and Oral exam will be based on the entire syllabus.

Suggested List of Experiments

Sr.	Experiment Title
No.	
1	To study speed control of a DC motor using DC drive.
2	To study speed control of a DC motor using AC drive.
3	To study step up /step down chopper.
4	To demonstrate high frequency induction heating using a Multisim simulator.
5	To study 3 phase half controlled rectifier with R load.
6	To simulate a sinusoidal PWM inverter using Simulink.
7	To study speed torque characteristics of AC drive using MATLAB.
8	To study grid connected single-phase inverters.

9	To study cascaded H-bridge multilevel inverters.
10	To study closed-loop control of buck converters.

Note: All the experiments can be performed online using simulation softwares. Free simulation software Scilab can be used to perform the experiments.

(Expected percentage of H/w and software experiments should be 60% & 40% respectively)

Note:

Suggested List of Experiments is indicative. However, flexibility lies with individual course instructors to design and introduce new, innovative and challenging experiments, (limited to maximum 30% variation to the suggested list) from within the curriculum, so that the fundamentals and applications can be explored to give greater clarity to the students and they can be motivated to think differently.

Subject Code	Subject Name	Teaching Scheme Credits Assigned				Teaching Scheme			
		Theory Practical Tutorial			Theory	Practical	Tutorial	Total	
ELL802	Virtual Instrumentation Lab		02			01		01	

					Exam	ina <mark>tion</mark> Sch	eme		
			,	Theory	Marks				
		Internal assessment							
Subject Code	Subject Name	Test	Test 2	Avg of Test 1 and Test 2	End Sem. Exam	Exam duration Hours	Term Work	Practical And Oral	Total
ELL802	Virtual Instrumentation						25	25	50
	Lab								

At least 10 experiments covering the entire syllabus of ELL501 (Virtual Instrumentation) should be set to have well predefined inference and conclusion. The experiments should be student centric and attempt should be made to make experiments more meaningful, interesting. Simulation experiments are also encouraged. Experiments must be graded from time to time. The grades should be converted into marks as per the Credit and Grading System manual and should be added and averaged. The grading and term work assessment should be done based on this scheme. The final certification and acceptance of term work ensures satisfactory performance of laboratory work and minimum passing marks in term work. Practical and Oral exams will be based on the entire syllabus.

Course Outcomes:

After successful completion of the course students will be able to:

- 1. **Design** logical operations, using Graphical programming language.
- 2. **Develop** customized virtual instruments and represent them in required format with user friendly graphical programming software for LOOPS like FOR LOOP, WHILE LOOP etc.
- 3. **Understand** how to plot the generated data and also able to export the data outside the programming environment.
- 4. **Study** the data acquisition card or simulated software module and make user interface in the field of engineering.
- 5. **Describe** the concepts of different analysis tool.
- 6. **Design and develop** real world applications using graphical programming software.

Suggested List of Experiments

Sr.	Experiment Title	
No.		
1	To develop a VI to calculate speed, convert degree Celsius to	CO1
1	Fahrenheit.	
2	To develop a Sub VI to implement Half adder and Full Adder.	CO2
3	To develop VI using FOR and WHILE loop to add 10 numbers,	CO2
3	calculate Factorial of a given number.	
4	To create VI to find roots of quadratic equation, user defined unit	CO2
-	conversions etc using case structure.	
5	To create VI to find roots of quadratic equation, user defined unit	CO2
3	conversions etc using case structure.	
6	Applications of Graphical Programming Software in digital	CO1, CO2
0	eletronics - binary to decimal conversion etc.	
7	To develop a VI for storing all the points of simulated signal using	CO3
,	File I/Os	
	Build a VI to plot circle in XY graph, generate and plot random	CO3
8	numbers on chart, different colors in an intensity graph etc with	
	graph, chart properties and options.	
9	Measurement of AC/DC voltage and current using DAQ cards.	CO4
10	Develop the VI to turn LEDs ON/OFF using DAQ devices	CO4
10	(Arduino, Raspberry Pi etc.)	
	Applications of Graphical Programming Software in control -	CO5
11	simulate first and second order system response, effect of damping	
	factor etc.	
12	To create VI to simulate traffic light controlusing Sequence	CO6
12	structure.	

Note: Experiments can be performed using National Instruments LabVIEW Software.

Note:

Suggested List of Experiments is indicative. However, flexibility lies with individual course instructors to design and introduce new, innovative and challenging experiments, (limited to maximum 30% variation to the suggested list) from within the curriculum, so that the fundamentals and applications can be explored to give greater clarity to the students and they can be motivated to think differently.

Practical/Oral Examination:

Practical Examination will be based on performing one experiment in the laboratory from the list of experiments given in the syllabus & the oral examination will be based on subject ISL Virtual Instrumentation Lab.

Term work shall consist of minimum 10 programs from the list of suggested programs.

The distribution of marks for term work shall be as follows:

Laboratory work (Experiments/assignments) : 10 Marks
Laboratory work (Journal) : 10 Marks
Attendance (class Room plus Lab Practice) : 05 Marks

The final certification and acceptance of term work ensures the satisfactory performance of laboratory work and minimum passing in the term work.

Subject code	Subject Name	Teac	Teaching scheme Credit assigned					
ICD001	Major Project –	Theory	Pract.	Tut.	Theory	Pract.	Tut.	Total
ISP801	II		12#			6		6

[#] Indicates workload of Learner (Not Faculty)

		Examination scheme								
Sub	Subject Name	Theory (out of 100)					Pract.			
Code		Internal Assessment			End sem	Term work	and Oral	Oral	Total	
		Test1	Test2	Avg.	Exam		Oran			
ISP801	Major Project – II				1	100		50	150	

Subject Code	Subject Name Cred Major Project – II 3						
ISP801							
Course Objectives	 The course is aimed To acquaint with the process of identifying the needs and converting it into the problem. To familiarize the process of solving the problem in a great of acquaint with the process of applying basic engineering fundamentals to attempt solutions to the problems. To inculcate the process of self-learning and research. 	oup.					
Course Outcomes	 On successful completion of course learner/student will Identify problems based on societal /research needs Apply Knowledge and skill to solve societal problems group. Develop interpersonal skills to work as member of a leader. Draw the proper inferences from available results the theoretical/ experimental/simulations. Analyze the impact of solutions in societal and environment for sustainable development. Use standard norms of engineering practices Excel in written and oral communication. Demonstrate capabilities of self-learning in a group leads to lifelong learning. Demonstrate project management principles during work. 	ms in a a group or arough ronmental					

Guidelines for Major Project

- Students should form groups with minimum 2(two) and not more than 4 (four)
- Students should do survey and identify needs, which shall be converted into problem statement for major project in consultation with faculty supervisor/head of department/internal committee of faculties.
- Student shall submit implementation plan in the form of Gantt/PERT/CPM chart, which will cover weekly activity of major project.
- A log book to be prepared by each group, wherein group can record weekly work progress, guide/supervisor can verify and record notes/comments.
- Faculty supervisor may give inputs to students during major project activity; however, focus shall be on self-learning.
- Students in a group shall understand problem effectively, propose multiple solution and select best possible solution in consultation with guide/ supervisor.
- Students shall convert the best solution into working model using various components of their domain areas and demonstrate.
- The solution to be validated with proper justification and report to be compiled in standard format of University of Mumbai.
- With the focus on the self-learning, innovation, addressing societal problems and entrepreneurship quality development within the students through the major Projects.

Guidelines for Assessment of Major Project:

Term Work

- The review/ progress monitoring committee shall be constituted by head of departments of each institute. The progress of major project to be evaluated on continuous basis, minimum two reviews in the semester.
- In continuous assessment focus shall also be on each individual student, assessment based on individual's contribution in group activity, their understanding and response to questions.
- Distribution of Term work marks for both semesters shall be as below;

o Marks awarded by guide/supervisor based on log book : 30

o Marks awarded by review committee : 30

o Quality of Project report : 40

Review/progress monitoring committee may consider following points for assessment.

- In VIII semester expected work shall be procurement of component's/systems, building of working prototype, testing and validation of results based on work completed in an earlier semester.
 - First review is based on readiness of building working prototype to be conducted.
 - Second review shall be based on poster presentation cum demonstration of working model in last month of the said semester.

Assessment criteria of Major Project-II

Major Project-II shall be assessed based on following criteria;

- 1. Cost effectiveness and Societal impact
- 2. Full functioning of working model as per stated requirements
- 3. Effective use of skill sets
- 4. Effective use of standard engineering norms
- 5. Contribution of an individual's as member or leader
- 6. Clarity in written and oral communication

Guidelines for Assessment of Major Project Practical/Oral Examination:

- Report should be prepared as per the guidelines issued by the University of Mumbai.
- Major Project shall be assessed through a presentation and demonstration of working model by the student project group to a panel of Internal and External Examiners preferably from industry or research organizations having experience of more than five years approved by head of Institution.
- Students shall be motivated to publish a paper based on the work in Conferences/students competitions.

Major Project shall be assessed based on following points:

- 1 Quality of problem and Clarity
- 2 Innovativeness in solutions
- 3 Cost effectiveness and Societal impact

- 4 Full functioning of working model as per stated requirements
- 5 Effective use of skill sets
- 6 Effective use of standard engineering norms
- 7 Contribution of an individuals as member or leader
- 8 Clarity in written and oral communication
